

Research Journal of Recent Sciences Vol. **13(1)**, 1-14, January (**2024**)

# Evaluation of Mbeya based organic fertiliser on maize yield and yield components in Malawi

Samuel Mwafulirwa

Ministry of Agriculture, Chitedze Agricultural Research Station Box 158 Lilongwe, Malawi samuelmwafulirwa54@gmail.com

**Available online at: www.isca.in, www.isca.me** Received 6<sup>th</sup> October 2021, revised 16<sup>th</sup> May 2023, accepted 30<sup>th</sup> October 2023

#### Abstract

Recent boom in organic business in the name of Mbeya manure fertilizer has taken shape in commercialisation without ATCC approval as several implications were at stake. Laboratory and fields experiments were, therefore, conducted to ascertain the quality of the products with and without modifications. The original products, as proclaimed by suppliers, were evaluated against the control treatment of inorganic fertilizer and the modified products by inclusion of specific microorganisms in solubilisation of fixed nutrients and oxidation of ammonia and nitrite. Field layout followed Completely Randomized Block Design with three replications and 5 treatments viz Modified Funani Mbeya fertilizer, Modified Kambeu Mbeya fertilizer, Original Funani Mbeya fertilizer, Original Kambeu Mbeya fertilizer and the recommended inorganic fertilizer for Maize. Besides assessing the grain yield, biomass and nutrient bioavailability, effect of the organic fertiliser on biostimulation was also studied in the rhizospheric soil. Results showed that that there was no significant differences on grain yield and its components between Mbeya based organic fertilisers and inorganic fertilisers. However, maize yield and some parameters (environmental and nutrient content) was higher in modified organic fertiliser.

Keywords: Funani, Kambeu, Mbeya organic fertilisers, local innovations and Maize.

### Introduction

In spite the effort by the government to increase the use of inorganic fertilizer by smallholder farmers through the introduction of farm input subsidy program (FISP), smallholder farmer's adoption is low despite of economic implication due to prices<sup>1</sup>. The use of commercialised organic fertilizer for maize production is problematic due to inconsistencies in nutrient<sup>2,3</sup>. Knowledge of nutrient values of these organic soil amendments is limited because the nutrients from these sources are gradually released into soils in crop available forms and may be temporally tied up in soil microorganisms or organic matter<sup>4</sup>.

Maize production in low to no external input systems (both organic and inorganic) accompanied by degraded soils by smallholder farmers is the major cause of decrease in production<sup>5,6</sup>. There is a need to promote sustainable agriculture which implicates maintenance of soil fertility by combination of inorganic and organic fertilizers. The combination of organic and inorganic fertilizer complement the beneficial effects of organic fertilizer and inorganic fertilizer<sup>7</sup>. Organic fertiliser release nutrients slowly for long period of time in the soil, thus ensuring a long residual effect. Bio-stimulation and inoculation are the main ways of viability of organic fertiliser using PGRM for the biological nitrogen fixation (BNF), phosphate, zinc and potassium solubilisation<sup>8</sup>. In Mbeya based organic fertiliser which is a combination of organic and inorganic fertiliser, macro nutrients are mainly supplied by inorganic fertiliser while organic fertiliser supply micronutrients<sup>9</sup>.

The main focus of organic agriculture include; to produce highly nutritious and quality yield; to enhance interaction between PGRM and abiotic factors by mimicking cycles and natural systems; to enhance biological cycles by PGRM through biostimulation or inoculation; to improve and maintain soil fertility; to promote recycling of agricultural waste mimicking natural ways; for bioremediation and promoting diversity in the farms<sup>10–12</sup>.

The nutrient release of organic based fertilizers varies based on the microbe used, ingredients and the process<sup>13</sup>. Therefore, predicting nutrient release from organicbased fertilizers is challenging <sup>14</sup>, however, organic fertiliser application restores degraded soils<sup>15</sup>. There are a number of composts in Malawi practiced by farmers in Malawi viz. Changu, Windrow, Bokashi, Pit and farm yard manure. In spite of having these various forms of compost being widely promoted farmers have opted for Mbeya organic fertilizer, require certification because of its commercial implication. Farmers like Mbeya based organic fertilisers due to price and environmental implication while increasing maize yield. This research study was done to evaluate the performance of Funani and Kambeu Mbeya based organic fertiliser on improving soil fertility and maize in Malawi.

#### Methodology

**Study sites:** The study was conducted at Chitedze Agricultural Research Station, GPS location 13°85'S and 33°38'E at an

altitude of 1,146m above sea level representing medium altitude areas. The same study was extended to high potential areas of on-farm conditions in Kasungu, Dowa and Zombaunder both irrigation and rain-fed farming systems. The study was conducted for 2 cropping seasons but during both rain-fed and irrigation seasons in the aforementioned study sites.

Treatments and study design: The study had 5 treatments namely; Modified Funani Mbeya fertilizer, Modified Kambeu Mbeya fertilizer, Original Funani Mbeya fertilizer, Original Kambeu Mbeya fertilizer and the recommended inorganic fertilizer for Maize (Control). One maize variety (SC 627) of medium maturity was used in the study. The experiment was conducted in a randomized complete block design (RCBD) with 3 replications. Under on-farm conditions, each farmer hosted the trial as a replicate. All the treatments were subjected to normal management practices for maize production in Malawi under both rain-fed and irrigation conditions. The land used for the trial had no history of inoculation of any microorganisms. Composition of mbeya fertiliser was 10 kg chemical fertiliser (NPK or Urea), 10 kg chicken dropping or pig dung, 10 kg maize bran, 20 kg ash and 8 litres of water while the modified mbeya composed of was 6 kg chemical fertiliser (only Urea), 12 kg chicken dropping or pig dung, 12 kg maize bran, 20 kg ash mixed with charcoal 8 litres water and plant growth regulatory microbes (PGRM).

**Data collection and statistical analysis:** In each field, soil samples were collected and analysed to determine their initial soil fertility in terms of pH, Nitrogen, Phosphorous, Potassium, Calcium, Magnesium, Iron, Manganese, CEC, Organic matter and Total Carbon). Grain and stover yields were measured from each treatment. From the measured yields, the shelling percentage and harvest index were also computed. Maize plant nutrient content was also analysed to compare and contrast the performance of the treatments.

The collected data on yield and yield components was subjected to analysis of variance (ANOVA) using GenStat 18<sup>th</sup> edition and Minitab statistical software packages. Significant differences

were assessed at 5% level and data mean separation was done using Fisher's protected least significant difference (LSD) procedure. After preliminary analysis of data, the presence of non-homogeneity in the data sets among the sites prompted a separate analysis for each site. The analysis was also done separately for irrigation and rain-fed conditions.

## **Results and discussion**

The results (>90) showed no significant changes in terms of yield between organic fertilizers and recommended fertiliser rates as shown in Figure 1-4. However, the modification of the two had slightly higher yields and grain nutrient content as shown in Figure 1-4, 9 and Table 9 and 3. Higher grain yield may be a result of cob weight shown by seed size (Table 3-6). The results on PGRM shown in Figure-11 and Table-12 expose the danger of inorganic fertiliser on plant growth regulatory microbes. The results gives insight why grain produced using inorganic fertilisers have low nutrient contents compared to those grown organically. This brings to the attention of incorporating PGRM in the soil either by biostimulation or inoculation in organic fertilisers or direct to soil which is in line with other studies and regulations in other countries<sup>16–20</sup>.

The result of the trial showed that yield was not significantly affected by location or season but modification of organic fertilisers by inoculation with plant growth regulatory microbes (PGRM) gave higher yields. The greater the number and diversity of PGRM increased plant capability for nutrient uptake due to solubilising nutrients, fixation of nitrogen in mbeya based fertilisers. This observation is consistent with studies documented by Khan *et al.*<sup>21</sup> . Higher grain yield observed in the modified Mbeya based organic fertilisers could be attributed to seed size not cob weight or grain weight or harvest index or shelling percentage. Hussain *et al.*<sup>22</sup> attributed this to accumulation and photosynthesis at grain filling period and its eventual partitioning to the ear. Partitioning of assimilates to the ear suggested that there could be an increased kernel set which was also reported by Barary et al.<sup>23</sup>.

Lab No.	Reference sample	Ph.	%OC	%OM	%N	P (ug/g)	K (cmol/kg)	Ca (cmol/kg)	Mg (cmol/kg)
1	Mbeya farmer 1	7.81	0.87	1.49	0.07	111.13	0.04	0.08	0.00
2	Mbeya farmer 1	8.2	0.81	1.39	0.07	123.5	0.01	0.09	0.01
3	Funani Mbeya original	7.77	1.24	2.14	0.11	271.87	0.02	0.3	0.00
4	Kambeu Mbeya modified 1	8.03	1.64	2.83	0.14	282.88	0.04	0.14	0.01
5	Funani Mbeya modified 1	7.18	1.82	3.13	0.16	277.84	0.09	0.23	0.03
6	Kambeu Mbeya modified 1	7.65	2.28	3.93	0.2	274.74	0.13	0.27	0.02
7	Funani Mbeya modified 2	7.69	2.31	3.98	0.2	279.41	0.09	0.29	0.03
8	kambeu Mbeya modified 2	8.25	2.51	4.33	0.22	274.74	0.06	0.3	0.02

**Table-1:** Soil analysis results from the samples taken from the various forms of Mbeya organic fertilizer.

District	Critical value	Dowa	Dowa	Kasungu	Kasungu	Zomba	Zomba	Lilongwe	Lilongwe
Site	5.2	Nachisaka	Nachisaka	Snathe	Snathe	Masaula	Masaula	Chitedze	Chitedze
Depth	>0.88	0-20cm	20-40cm	0-20cm	20-40cm	0-20cm	20-40cm	0-20cm	20-40cm
pH(water)	1.5	4.98	5.31	5.77	5.04	6.6	7.14	7.55	7.28
%OC	>0.1	0.8	0.89	0.45	0.36	0.09	0.8	0.53	0.86
%OM	15	1.38	1.54	0.78	0.62	0.15	1.38	0.92	1.49
%N	0.2	0.07	0.08	0.04	0.03	0.01	0.07	0.05	0.07
P(Cmol/kg)	0.2	36.8	20.91	13.59	14.13	16.31	18.38	15.22	7.05
K(Cmol/kg)		83	1.3	0.25	0.25	0.4	0.37	0.37	0.29
Ca(Cmol/kg)	0.5	1.61	1.75	0.06	-0.28	0.58	0.39	0.68	0.51
Mg(ug/g)		0.37	0.54	0.06	0.05	0.01	0.01	0.01	0.01
Zn(ug/g)		0.03	0.03	0.06	0.03	0.03	0.03	0.06	0.03
Mn(ug/g)		56.36	56.4	0.35	0.19	1.55	0.72	0.87	0.83
Fe(ug/g)		48.51	53.49	7.36	7.68	1.86	0.95	1.03	1.53
Texture		SCL	SCL	SCL	SCL	SCL	SCL	SCL	SCL

Table-2: Initial soil analysis results from the soil samples taken from the various sites where the study was conducted.

The better performance observed in all sites with irrigation than rain fed could be attributed to the stress related issues. The fertility status of sites had no significant in terms of yield as indicated in the tables which could be as a result of cushioning factor of organic carbon which made the organic fertilisers to provide nutrients based on plant nutrient demand. This was equally reported by Phiri et al.<sup>24</sup> where it was observed that combined application of organic and inorganic fertiliser gave the highest performance in maize grown in Malawi. Generally, OC in all sites was low indicating the need to restock and buildup OC as shown in Table-2. Organic carbon is critical for soil health as it regulates biological, chemical and physical parameters<sup>21,25,26</sup>. Buildup of OC in the soil is a gradual process that is contingent on abiotic and biotic soil edaphic factors<sup>27</sup>.

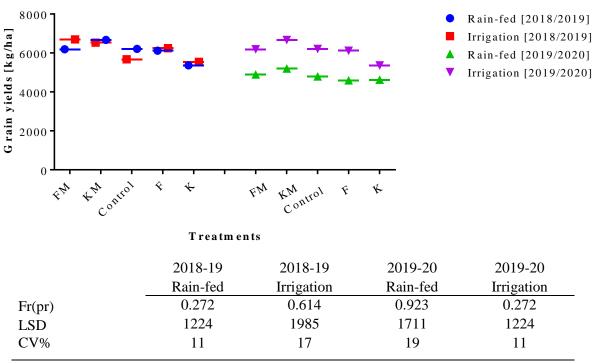
However, significant maize grain yields across districts is a result of native soil nutrient levels<sup>28</sup>. However, no significant differences in maize grain yields were observed between the treatments within the districts because of buffer effect of manure.

Studies have shown that crop nutrient demand and soil nutrient release is achieved through combined application of organic and inorganic fertilizer<sup>24,26</sup>.

The results also show that PGPM inoculated in the Mbeya based treatments (modified Funani and Kambeu) had synergistic effect shown by increase in nutrient content and yields. The correlation between rhizosphere and nutrient content is due to the microbial ability to respond chemo tactically<sup>29–31</sup>. The application of phosphate based fertiliser has a negative impact to PGRM due to heavy metal contamination hence no solubilisation and oxidation of native and applied nutrients. These finding are in agreement with the previous reports that maize grain yieldcan increase through inoculation of solubilizing and oxidizing microbes<sup>32,33</sup>.

The effect of all treatments, location and season on biomass yield was not significant as shown in figure 5-8.Some researchers found that enhanced N, P, K and Zn released increases grain yield, biomass and 100-seed weight<sup>34</sup>.

Grain and biomass (folder) yield increase with the use of organic fertiliser application is of benefit to maize producers<sup>33</sup>. Long term field studies show significant contribution of organic fertiliser for the sustainable soil health and soil fertility<sup>35,36</sup>. Organic fertiliser is responsible for biostimulation and allow their components to interact with each other synergistically, thus, stimulating each other through physically or biologically<sup>37–39</sup>.



**Figure-1:** Effect of different fertiliser treatments on grain yield (kg/ha) at Chitedze research station in Lilongwe during 2018/2019 and 2019/2020 cropping seasons under both irrigation and rain-fed conditions.

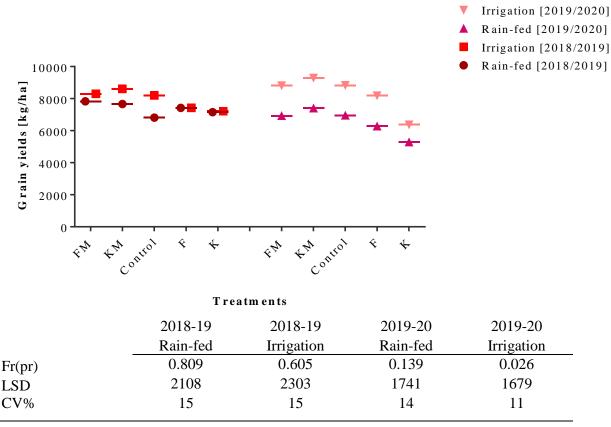
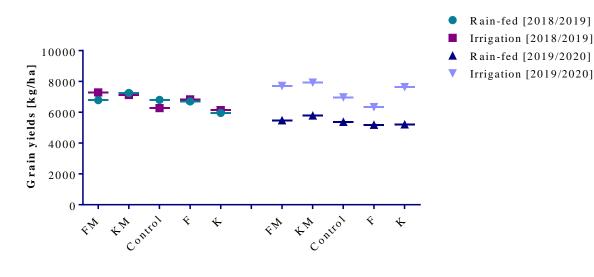
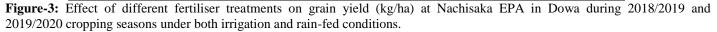


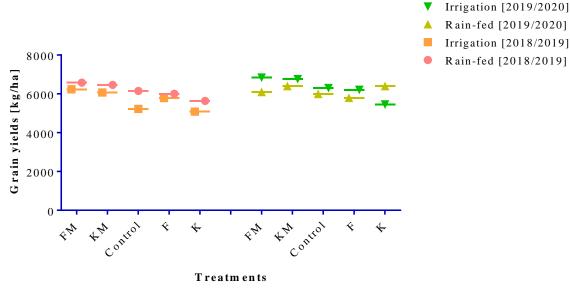
Figure-2: Effect of different fertiliser treatments on grain yield (kg/ha at Masaula EPA in Zomba during 2018/2019 and 2019/2020 cropping seasons under both irrigation and rain-fed conditions.



T reatm ents

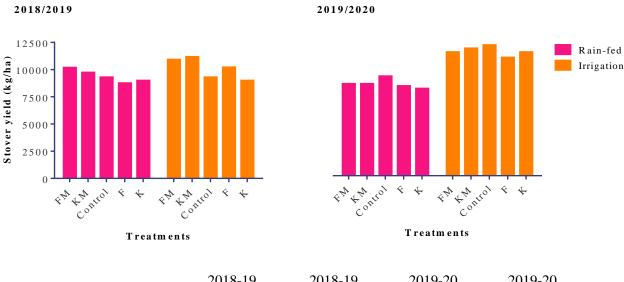
	2018-19	2018-19	2019-20	2019-20
	Rain-fed	Irrigation	Rain-fed	Irrigation
Fr(pr)	0.272	0.614	0.923	0.71
LSD	1224	1785	1721	2011
CV%	10	16	17	14





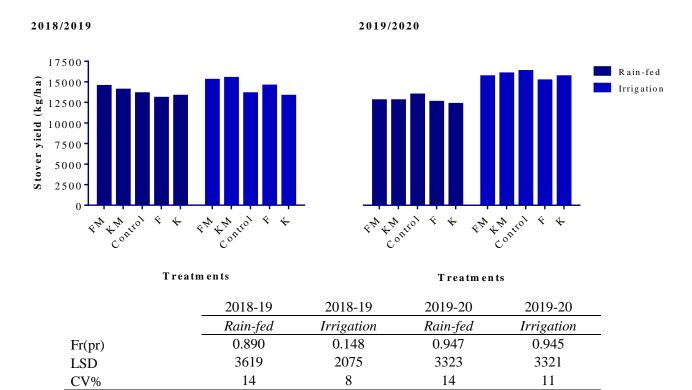
	2018-19	2018-19	2019-20	2019-20
	Rain-fed	Irrigation	Rain-fed	Irrigation
Fr(pr)	0.245	0.614	0.923	0.27
LSD	907	1985	1711	1436
CV%	12	19	15	14

**Figure-4:** Effect of different fertiliser treatments on grain yield (kg/ha at Santhe EPA in Kasungu during 2018/2019 and 2019/2020 cropping seasons under both irrigation and rain-fed conditions.

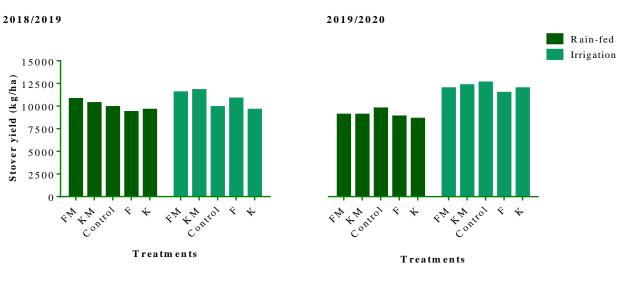


2018-19	2018-19	2019-20	2019-20
Rain-fed	Irrigation	Rain-fed	Irrigation
0.89	0.148	0.947	0.945
3619	2075	3323	3321
21	11	21	15
	<i>Rain-fed</i> 0.89 3619	Rain-fed         Irrigation           0.89         0.148           3619         2075	Rain-fed         Irrigation         Rain-fed           0.89         0.148         0.947           3619         2075         3323

**Figure-5:** Effect of different fertiliser treatments on stover yield (kg/ha) at Chitedze research station during 2018/2019 and 2019/2020 cropping seasons under both irrigation and rain-fed conditions.

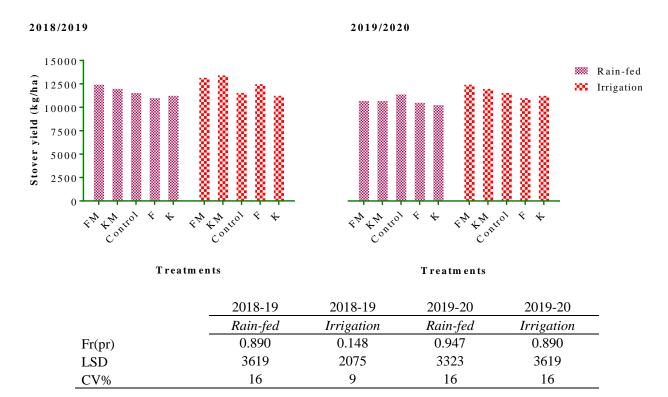


**Figure-6:** Effect of different fertiliser treatments on stover yield (kg/ha) at Masaula EPA in Zomba during 2018/2019 and 2019/2020 cropping seasons under both irrigation and rain-fed conditions.



	2018-19	2018-19	2019-20	2019-20
	Rain-fed	Irrigation	Rain-fed	Irrigation
Fr(pr)	0.89	0.148	0.947	0.945
LSD	3619	2075	3323	3321
CV%	19	10	20	15

**Figure-7:** Effect of different fertiliser treatments on stover yield (kg/ha) at Nachisaka EPA in Dowa during 2018/2019 and 2019/2020 cropping seasons under both irrigation and rain-fed conditions.



**Figure-8:** Effect of different fertiliser treatments on stover yield (kg/ha) at Santhe EPA in Kasungu during 2018/2019 and 2019/2020 cropping seasons under both irrigation and rain-fed conditions.

ISSN 2277-2502

Res. J. Recent Sci.

**Table-3:** Effect of different fertiliser treatments on seed size (100 seed weight in grams) at Chitedze research station in Lilongwe during 2018/2019 and 2019/2020 cropping seasons under both irrigation and rain-fed conditions.

	Cropping season					
Treatment	2018-19	2018-19	2019-20	2019-20		
	Rain-fed	Irrigation	Rain-fed	Irrigation		
F	34	36	35	36		
К	35	35	35	36		
control	36	36	36	37		
FM	37	38	36	38		
KM	36	37	36	37		
Grand means	35	37	36	37		
Fr(pr)	0.39	0.117	0.866	0.39		
LSD	2.902	2.355	2.108	2.902		
CV%	4.4	3.4	3.1	4.2		

**Table-4:** Effect of different fertiliser treatments on seed size (100 seed weight in grams) at Masaula EPA in Zomba during 2018/2019 and 2019/2020 cropping seasons under both irrigation and rain-fed conditions.

	Cropping season						
Treatment	2018-19 Rain-fed	2018-19 Irrigation	2019-20 Rain-fed	2019-20 Irrigation			
F	36	35	35	38			
К	37	36	36	39			
control	38	37	37	39			
FM	37	38	37	39			
KM	36	37	36	37			
Grand means	37	37	36	38			
Fr(pr)	0.455	0.543	0.718	0.185			
LSD	2.967	4.168	3.664	1.884			
CV%	4.3	6.1	5.4	2.6			

**Table-5:** Effect of different fertiliser treatments on seed size (100 seed weight in grams) at Nachisaka EPA in Dowa during 2018/2019 and 2019/2020 cropping seasons under both irrigation and rain-fed conditions.

	Cropping season					
Treatment	2018-19 Rain-fed	2018-19 Irrigation	2019-20 Rain-fed	2019-20 Irrigation		
F	35	37	36	36		
K	36	36	36	37		
control	37	37	37	38		
FM	37	39	37	39		
КМ	37	38	37	38		
Grand means	36	37	37	38		
Fr(pr)	0.39	0.117	0.866	0.39		
LSD	2.902	2.355	2.208	2.902		
CV%	4.2	3.3	3.1	4.1		

**Table-6:** Effect of different fertiliser treatments on seed size (100 seed weight in grams) at Santhe EPA in Kasungu during 2018/2019 and 2019/2020 cropping seasons under both irrigation and rain-fed conditions.

	Cropping season						
Treatment	2018-19	2018-19	2019-20	2019-20			
	Rain-fed	Irrigation	Rain-fed	Irrigation			
F	40	42	40	40			
К	41	40	39	41			
control	40	38	39	40			
FM	39	40	39	39			
KM	37	39	38	37			
Grand means	40	40	39	40			
Fr(pr)	0.005	0.555	0.789	0.005			
LSD	1.523	4.323	0.277	1.523			
CV%	2	5.8	3.8	2			

**Table-7:** Effect of different fertiliser treatments on shelling % at Chitedze research station in Lilongwe during 2018/2019 and 2019/2020 cropping seasons under both irrigation and rain-fed conditions.

		Cropping season					
Treatment	2018-19 Rain-fed	2018-19 Irrigation	2019-20 Rain-fed	2019-20 Irrigation			
F	54	69	50	63			
K	61	62	50	74			
control	59	64	49	67			
FM	57	65	47	47			
KM	51	65	50	61			
Grand means	56	65	49	65			
Fr(pr)	0.827	0.903	0.999	0.873			
LSD	22	17	29	32			
CV%	21	14	31	26			

**Table-8:** Effect of different fertiliser treatments on shelling % at Masaula EPA in Zomba during 2018/2019 and 2019/2020 cropping seasons under both irrigation and rain-fed conditions.

	Cropping season						
Treatment	2018-19Rain-fed	2018-19 Irrigation	2019-20 Rain-fed	2019-20 Irrigation			
F	67	84	70	76			
К	71	81	71	87			
control	66	93	71	87			
FM	61	69	75	65			
KM	68	89	57	55			
Grand means	68	84	67	77			
Fr(pr)	0.998	0.916	0.812	0.195			
LSD	32	47	31	30			
CV%	25	30	24	21			

**Table-9**: Effect of different fertiliser treatments on shelling % at Nachisaka EPA in Dowa during 2018/2019 and 2019/2020 cropping seasons under both irrigation and rain-fed conditions.

	Cropping season						
Treatment	2018-19 Rain-fed	2018-19 Irrigation	2019-20 Rain-fed	2019-20 Irrigation			
F	55	69	52	64			
К	62	63	52	74			
control	61	65	51	68			
FM	58	66	49	62			
KM	53	66	52	62			
Grand means	58	66	51	66			
Fr(pr)	0.829	0.896	0.999	0.885			
LSD	21	16	27	30			
CV%	19	13	28	24			

**Table-10:** Effect of different fertiliser treatments on shelling % at Santhe EPA in Kasungu during 2018/2019 and 2019/2020 cropping seasons under both irrigation and rain-fed conditions

	Cropping season						
Treatment	2018-19 Rain-fed	2018-19 Irrigation	2019-20 Rain-fed	2019-20 Irrigation			
F	56	60	58	56			
K	58	53	58	58			
control	57	54	57	57			
FM	54	56	55	54			
KM	49	54	58	49			
Grand means	55	55	57	55			
Fr(pr)	0.851	0.891	0.999	0.851			
LSD	21	16	29	21			
CV%	20	15	27	20			

The results show that nitrogen fixing microbes, nitrifying microbes and potassium solubilising microbes (KSM) availability regulates the competitive interaction of other soil microorganisms and thus the relative increase in grain nutrient content which is in line with other studies<sup>40–42</sup>. This is because nitrogen is an important nutrient in the soil and has implication on nutrient uptake, soil microbial diversity and general soil chemistry<sup>2</sup>. The result predict that usage of low urea in mbeya organic based fertilisers is a result of nitrifying microbes (ammonia and nitrite oxidizing microbes) which improve efficiency of urea<sup>43</sup>. The efficiency is a result of fast and percentage change to nitrate without loss through ammonia or ammonium as gas<sup>2</sup>.

Grain nutrient content increase is due to microbial activity through solubilisation, oxidation, sorption, bioremediation and fixation factor <sup>44–48</sup>. Inoculation of PGRM does not only results in increased microbial biomass but has also been linked to changes in microbial community structure and increased functional diversity<sup>45,49–51</sup>. Geisseler and Scow<sup>54</sup> found that microbial diversity, in terms of both species richness and evenness, was affected by application of fertiliser without integration of organic fertilisers. Increased microbial biomass and diversity are beneficial for soil quality because soil microorganisms play a key role in soil nutrient cycling and bioremediation. They accelerate the breakdown of organic substances and mineralize the organic nitrogen (N) and phosphorus (P) into plant available inorganic forms.

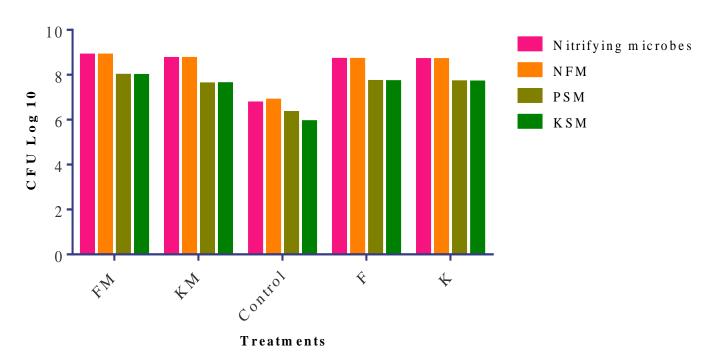
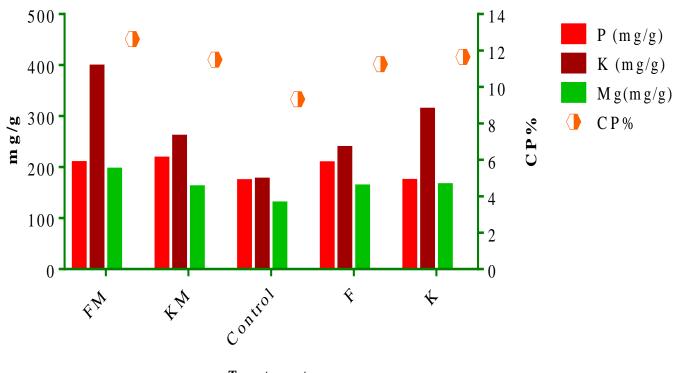


Table-11: Mean CFU of PGRM (nitrifying microbes, NFM, PSM) from rhizosphere of different treatments.



**Treatments** 

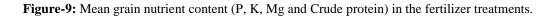


Table-12: Correlation between different factors in response to the experiment.

Microbes	Correlations/p value	Yield per ha	Nitrifying microbes	NFM	PSM	KSM	N %	Р%	K %
Nitrifying -	Correlations/p value	-0.047		1.000**	.737**	.742**	0.543**	.661**	.542**
	Sig (2-tailed)	0.777		0	0	0	0	0	0
NFM -	Correlations/p value	-0.047	1.000*	1.000**	.737**	.742**	0.543**	.661**	.542**
	Sig (2-tailed)	0.777	0	0	0	0	0	0	0
PSM	Correlations/p value	-0.063	0.737	0.737	1	999**	0.374*	0.286	.530**
	Sig (2-tailed)	0.702	0	0		0	0.019	0.078	0.001
KSM -	Correlations/p value	-0.051	0.742	0.742	.999**	1	.380*	0.302	.526**
	Sig (2-tailed)	0.76	0	0	0		0.017	0.062	0.001
		Mg %	Ca %	Cp %	S %	Zn ppm	Fe ppm	Mn ppm	Cu ppm
NI4.16	Correlations/p value	.787**	0.085	.543**	-0.143	-0.384	-0.155	-0.292	-0.085
Nitrifying	Sig (2-tailed)	0	0.737	0	0.571	0.116	0.539	0.239	0.737
NFM	Correlations/p value	0.787	0.085	.543**	-0.143	-0.384	-0.155	-0.292	-0.085
	Sig (2-tailed)	0	0.737	0	0.571	0.116	0.539	0.239	0.737
PSM	Correlations/p value	0.797	-0.195	.374*	-0.036	-0.428	0.048	-0.41	0.24
	Sig (2-tailed)	0	0.437	0.019	0.886	0.076	0.85	0.091	0.337
KSM -	Correlations/p value	0.808	-0.186	0.380	-0.04	-0.43	0.052	-0.405	0.232
	Sig (2-tailed)	0	0.461	0.017	0.875	0.075	0.837	0.096	0.353

# Conclusion

The study has found potentiality of Mbeya based organic fertilisers in maize cropping system in Malawi. In the study, characterization and evaluation of Mbeya based organic fertilisers has hope of biostimulation which help in solubilising fixed minerals using cheap and eco-friendly systems. The outcome of the study is showing positive impact of developing cheap and eco-friendly maize farming systems with high productivity.

# References

- 1 Kabwe G, Bigsby HR. (2016). Why is adoption of agroforestry stymied in Zambia? Perspectives from the ground-up Why is adoption of agroforestry stymied in Zambia?. Perspectives from the ground-up. doi:10.5897/AJAR2016.10952
- 2 Wang, N., Ding, L. J., Xu, H. J., Li, H. B., Su, J. Q., & Zhu,

Y. G. (2015). Variability in responses of bacterial communities and nitrogen oxide emission to urea fertilization among various flooded paddy soils. *FEMS Microbiology Ecology*, 91(3), fiv013.

- **3** Singh, B., Singh, B. P., & Cowie, A. L. (2010). Characterisation and evaluation of biochars for their application as a soil amendment. *Soil Research*, 48(7), 516-525.
- 4 Feng, X., Ling, N., Chen, H., Zhu, C., Duan, Y., Peng, C., ... & Guo, S. (2016). Soil ionomic and enzymatic responses and correlations to fertilizations amended with and without organic fertilizer in long-term experiments. *Scientific Reports*, 6(1), 24559.
- 5 Snapp, S. S. (1998). Soil nutrient status of smallholder farms in Malawi. *Communications in Soil Science and Plant Analysis*, 29(17-18), 2571-2588.
- 6 Ten Berge, H. F., Hijbeek, R., Van Loon, M. P., Rurinda,

J., Tesfaye, K., Zingore, S., ... & van Ittersum, M. K. (2019). Maize crop nutrient input requirements for food security in sub-Saharan Africa. *Global Food Security*, 23, 9-21.

- 7 Baghdadi, A., Halim, R. A., Ghasemzadeh, A., Ramlan, M. F., & Sakimin, S. Z. (2018). Impact of organic and inorganic fertilizers on the yield and quality of silage corn intercropped with soybean. *PeerJ*, 6, e5280.
- 8 Ahemad M, Kibret M. (2014). Mechanisms and applications of plant growth promoting rhizobacteria: Current perspective. *J King Saud Univ Sci.* 26(1). doi:10.1016/j.jksus.2013.05.001
- **9** Geng, Y., Cao, G., Wang, L., & Wang, S. (2019). Effects of equal chemical fertilizer substitutions with organic manure on yield, dry matter, and nitrogen uptake of spring maize and soil nitrogen distribution. *PloS one*, 14(7), e0219512.
- 10 Ortíz-Castro, R., Contreras-Cornejo, H. A., Macías-Rodríguez, L., & López-Bucio, J. (2009). The role of microbial signals in plant growth and development. *Plant signaling & behavior*, 4(8), 701-712.
- **11** Mwangi, A. M. K., Kahangi, E. M., Ateka, E., & Onguso, J. (2014). Integration of commercial microbiological products into soil fertility practices as a potential option for acclimatization and growth of TC banana in Kenya.
- 12 Kanyama-Phiri, G. Y. (2005). Best-bet soil fertility management options: The case of Malawi. In African Crop Science Conference Proceedings, Vol. 7, No. pt. 03 of 03, pp. 1039-1048.
- **13** Dubey, A., & Dubey, D. (2010). Evaluation of cost effective organic fertilizers.
- 14 Jitendra Malviya, J. M., Kiran Singh, K. S., & Vaibhavi Joshi, V. J. (2012). Effect of phosphate solubilizing fungi on growth and nutrient uptake of ground nut (Arachis hypogaea) plants.
- **15** Watts DB, Torbert HA, Feng Y, Prior SA. (2010). Soil Microbial Community Dynamics as Influenced by Composted Dairy Manure . *Soil Properties, and Landscape Position.* 175(10).
- 16 Tortella, G. R., Rubilar, O., Cea, M., Wulff, C., Martínez, O., & Diez, M. C. (2010). Biostimulation of agricultural biobeds with NPK fertilizer on chlorpyrifos degradation to avoid soil and water contamination. *Journal of soil science and plant nutrition*, 10(4), 464-475.
- 17 Macouzet, M. (2016). Critical aspects in the conception and production of microbial based plant biostimulants (MBPB). *Probiotic Intelligentsia*, 5, 29-38.
- 18 Oliveira ALM, Santos OJAP, Marcelino PRF, Milani KML. (2017). Maize Inoculation with Azospirillum brasilense Ab-V5 Cells Enriched with Exopolysaccharides and Polyhydroxybutyrate Results in High Productivity under Low N Fertilizer Input. 8(September):1-18.

doi:10.3389/fmicb.2017.01873

- 19 Carlson, R. R., Vidaver, A. K., Wysong, D. S., & Riesselman, J. H. (1979). A pressure injection device for inoculation of maize with bacterial phytopathogens. *Plant Dis. Rep*, 63, 736-738.
- **20** Korir H, Mungai NW, Thuita M, Hamba Y, Masso C. (2017). Co-inoculation Effect of Rhizobia and Plant Growth Promoting Rhizobacteria on Common Bean Growth in a Low Phosphorus Soil. 8(February):1-10. doi:10.3389/fpls.2017.00141
- Khan MS, Zaidi A, Ahemad M, Oves M, Wani PA. (2017).
   Plant growth promotion by phosphate solubilizing fungi current perspective. 0340 (June).
   doi:10.1080/03650340902806469
- 22 Iqbal Hussain, M., Naeem Asghar, H., Javed Akhtar, M., & Arshad, M. (2013). Impact of phosphate solubilizing bacteria on growth and yield of maize. *Soil & Environment*, 32(1).
- **23** Barary, M., Kordi, S., Rafie, M., & Mehrabi, A. A. (2015). Effect of Harvesting Time on Grain Yield, Yield Components, and Some Qualitative Properties of Four Maize Hybirds. *International Journal of Agricultural and Food Research*, 3(4).
- 24 Phiri AT, Malola K, Mwafulirwa S, Simwaka P. (2020). Improving Maize Productivity under Rain-Fed Conditions through the Combined Use of Inorganic and Organic Fertilizer in Malawi. 4(2):22-27. doi:10.9734/APRJ/2020/v4i230082
- 25 Lunze, L., Abang, M. M., Buruchara, R. A., Ugen, M. A., Nabahungu, N. L., Rachier, G. O., ... & Rao, I. M. (2012). Integrated soil fertility management in bean-based cropping systems of Eastern, Central and Southern Africa. INTECH Open Access Publisher.
- **26** Ibeawuchi, I. I., Obiefuna, J. C., Ofor, M. O., Ihem, E. E., Nwosu, F. O., Nkwocha, V. I., & Ezeibekwe, I. O. (2009). Constraints of resource poor farmers and causes of low crop productivity in a changing environment. *Researcher*, 1(6).
- 27 Eze, S., Dougill, A. J., Banwart, S. A., Hermans, T. D., Ligowe, I. S., & Thierfelder, C. (2020). Impacts of conservation agriculture on soil structure and hydraulic properties of Malawian agricultural systems. *Soil and tillage Research*, 201, 104639.
- 28 Mahmood, F., Khan, I., Ashraf, U., Shahzad, T., Hussain, S., Shahid, M., ... & Ullah, S. (2017). Effects of organic and inorganic manures on maize and their residual impact on soil physico-chemical properties. *Journal of soil science and plant nutrition*, 17(1), 22-32.
- **29** Matiru, V. N., & Dakora, F. D. (2004). Potential use of rhizobial bacteria as promoters of plant growth for increased yield in landraces of African cereal crops. *African Journal of Biotechnology*, 3(1), 1-7.

- **30** Suseelendra Desai (2012). Potential microbial candidate strains for management of nutrient requirements of crops. *African J Microbiol Res.* 6(17):3924-3931.
- **31** Stella, M., & Halimi, M. S. (2015). Gluconic acid production by bacteria to liberate phosphorus from insoluble phosphate complexes. *J Trop Agric Food Sci*, 43(1), 41-53.
- **32** Bhardwaj D, Ansari MW, Sahoo RK, Tuteja N. (2014). Biofertilizers function as key player in sustainable agriculture by improving soil fertility, plant tolerance and crop productivity. *Microb Cell Fact.*, 13(1).
- 33 Beyranvand, H., Farnia, A., Nakhjavan, S. H., & Shaban, M. (2013). Response of yield and yield components of maize (Zea mayz L.) to different bio fertilizers. *International journal of Advanced Biological and Biomedical Research*, 1(9), 1068-1077.
- 34 Bashan, Y., de-Bashan, L. E., Prabhu, S. R., & Hernandez, J. P. (2014). Advances in plant growth-promoting bacterial inoculant technology: formulations and practical perspectives (1998–2013). *Plant and soil*, 378, 1-33.
- 35 Hussain, A., Arshad, M., Zahir, Z. A., & Asghar, M. (2015). Prospects of zinc solubilizing bacteria for enhancing growth of maize. *Pakistan journal of agricultural sciences*, 52(4).
- **36** Moraditochaee, M., Amiri, E., & Azarpour, E. (2012). Effects zeolite and their integrated bio-fertilizer and different levels of chemical nitrogen fertilizer under irrigation management on yield and yield components of peanut (Arachis hypogaea L.) in north of Iran. *Annals of Biological Research*, 3(11), 5007-5012.
- 37 Qureshi, M. A., Shakir, M. A., Iqbal, A., Akhtar, N., & Khan, A. (2011). Co-inoculation of phosphate solubilizing bacteria and rhizobia for improving growth and yield of mungbean (Vigna radiata L.). *J. Anim. Plant Sci*, 21(3), 491-497.
- **38** Tarafder HK, Dey A, Dasgupta S. Co-inoculation of phosphate solubilizing bacteria and Rhizobia for improving growth and yield of mungbean (Vigna radiata L.). 2016;11(1):207-212.
- 39 Park, J. H., Lee, H. H., Han, C. H., Yoo, J. A., & Yoon, M. H. (2016). Synergistic effect of co-inoculation with phosphate-solubilizing bacteria. *Korean Journal of Agricultural Science*, 43(3), 401-414.
- 40 Begum, S. M., & Rajesh, G. (2015). Impact of microbial diversity and soil enzymatic activity in dimethoate amended soils series of Tamil Nadu. *Int J Environ Sci Technol*, 4, 1089-1097.
- **41** Baraúna, A. C., da Silva, K., Pereira, G. M. D., Kaminski, P. E., Perin, L., & Zilli, J. E. (2014). Diversidade e eficiência na fixação do nitrogênio de rizóbios isolados de

nódulos de Centrolobium paraense. *Pesquisa Agropecuária Brasileira*, 49(4), 296-305.

- 42 Behera, B. C., Singdevsachan, S. K., Mishra, R. R., Dutta, S. K., & Thatoi, H. N. (2014). Diversity, mechanism and biotechnology of phosphate solubilising microorganism in mangrove—a review. *Biocatalysis and Agricultural Biotechnology*, 3(2), 97-110.
- **43** Dil, M., Oelbermann, M., & Xue, W. (2014). An evaluation of biochar pre-conditioned with urea ammonium nitrate on maize (Zea mays L.) production and soil biochemical characteristics. *Canadian Journal of Soil Science*, 94(4), 551-562.
- 44 Anastasi, A., Tigini, V., & Varese, G. C. (2012). The bioremediation potential of different ecophysiological groups of fungi. *In Fungi as bioremediators (pp. 29-49). Berlin, Heidelberg: Springer Berlin Heidelberg.*
- **45** Sunithakumari, K., Padma Devi, S. N., Vasandha, S., & Anitha, S. (2014). Microbial inoculants-a boon to zinc deficient constraints in plants-a review. *IJSRP*, 4(6), 1-4.
- **46** Naveed, S., Rehim, A., Imran, M., Bashir, M. A., Anwar, M. F., & Ahmad, F. (2018). Organic manures: an efficient move towards maize grain biofortification. *International Journal of Recycling of Organic Waste in Agriculture*, 7, 189-197.
- **47** Iskander, A. L., Khald, E. M., & Sheta, A. S. (2011). Zinc and manganese sorption behavior by natural zeolite and bentonite. *Annals of Agricultural Sciences*, 56(1), 43-48.
- **48** Sarfaraz, Q., Silva, L. S. D., Drescher, G. L., Zafar, M., Severo, F. F., Kokkonen, A., ... & Solaiman, Z. M. (2020). Characterization and carbon mineralization of biochars produced from different animal manures and plant residues. *Scientific Reports*, 10(1), 955.
- **49** Bhattacharjee, S., & Sharma, G. D. (2012). Effect of dual inoculation of arbuscular mycorrhiza and rhizobium on the chlorophyll, nitrogen and phosphorus contents of pigeon pea (Cajanus cajan L.).
- **50** Mathivanan, S., Chidambaram, A. A., Sundramoorthy, P., Baskaran, L., & Kalaikandhan, R. (2014). Effect of combined inoculations of Plant Growth Promoting Rhizobacteria (PGPR) on the growth and yield of groundnut (Arachis hypogaea L.). *International Journal of Current Microbiology and Applied Sciences*, 3(8), 1010-1020.
- **51** Souza, R. D., Ambrosini, A., & Passaglia, L. M. (2015). Plant growth-promoting bacteria as inoculants in agricultural soils. *Genetics and molecular biology*, 38, 401-419.
- 52 Geisseler, D., & Scow, K. M. (2014). Long-term effects of mineral fertilizers on soil microorganisms–A review. *Soil Biology and Biochemistry*, 75, 54-63.