

Research Journal of Chemical Sciences _ Vol. **7(2)**, 49-53, February (**2017**)

Synthesis and Biological activity of 4-(3-bromophenyl)-N-(1-(4-(4bromophenyl) thiazol-2-yl)-3-methyl-4-(2-phenylhydrazono)-4,5-dihydro-1Hpyrazol-5-ylidene)-6-(4-nitrophenyl)pyrimidin-2-amine derivatives

Satish M. Bhalekar^{1*}, Peter R. Rodrigues² and Seema R. Sapale³

¹Department of Chemistry, S.I.W.S. College, Wadala, Mumbai- 400 031, Maharashtra, India ²Department of Chemistry, Sant Rawool Maharaj Mahavidyalay, Kudal, Sindhudurg - 416 520, Maharashtra, India ³Department of Chemistry, Kirti College, Dadar, Mumbai-400028, Maharashtra, India satish.bhalekar@yahoo.com

> **Available online at: www.isca.in, www.isca.me** Received 28th December 2016, revised 7th February 2017, accepted 15th February 2017

Abstract

4-(3-bromophenyl) - N- (1- (4- (4-bromophenyl) thiazol-2-yl)-3-methyl-4-(2-phenylhydrazono)-4,5-dihydro-1H-pyrazol-5ylidene) -6-(4-nitrophenyl)pyrimidin-2-amine derivatives (3a-h) have been synthesized using conventional method and microwave irradiation. The structure of the synthesized compounds have been confirmed by IR and NMR Spectroscopy. These compounds were evaluated for their biological efficacy.

Keywords: Pyrazole, Thiazole, Pyrimidine, Microwave assisted Synthesis, Biological efficacy.

Introduction

Compounds containing the thiazole ring system are known to possess pharmacological properties like antimicrobial¹, analgesic², antiinflammatory², anticancer³, antitubercular⁴ activities. Pyrazole exhibits pharmacological properties such as anticancer⁵, analgesic², antiinflammatory⁶ and antimicrobial⁷ activities.

The literature survey indicated that a wide range of pharmacological activities are exhibited by the compounds encompassing pyrimidines nucleus. In addition to this, various analogs of pyrimidines have been found to posses antifungal⁸, anti-inflammatory⁹, analgesic¹⁰, antiviral¹¹, anticonvulsant¹², and anticancer activities¹³ and many of pyrimidines derivatives are reported to possess potential central nervous system (CNS) depressant properties¹⁴ and also act as calcium channel blockers¹⁵.

Earlier we have reported synthesis of heterocycles having thiazole, pyrazole and pyridine ring systems¹⁶. Synthesis of 1-Thiocarboxamido-3-methyl-4-(arylhydrazono)-2- pyrazolin-5-ones has been reported¹⁷. We treated this compound with *p*-bromo phenacyl bromide to obtain compounds 1(a-h). Derivatives of compound 1 are reported by one pot synthesis¹⁸.

In continuation of our work on synthesis of new heterocyclic compounds and in view of the biological activities shown by thiazole, pyrazole and pyrimidine, we are hereby reporting synthesis of 4-(3-bromophenyl)-N-(1-(4-(4-bromophenyl) thiazol-2-yl)-3-methyl-4-(2-phenylhydrazono)-4,5-dihydro-1H-pyrazol -5-ylidene)-6- (4-nitrophenyl) pyrimidin-2-amine derivatives (3a-h).

Materials and methods

Melting points were determined in open capillaries and are uncorrected. IR spectra were recorded in KBr on Shimadzu Corporation, IR Affinity-I and PMR on a Agilant Technology 400/54 premium shielded using TMS as internal standard (chemical shift in δ ppm). The reactions were monitored on TLC.

Synthesis of 4-(3-bromophenyl)-N-(1-(4-(4-bromophenyl) thiazol-2-yl)-3-methyl-4-(2-(4-nitrophenyl)hydrazono)-4,5-dihydro-1H-pyrazol-5-ylidene)-6-(4-nitrophenyl)pyrimidin-2-amine (3g):

Conventional Method: 4-(4-bromophenyl)-2-[4-(4-nitrophenyl hydrazono)-3-methyl-5-oxo- 4,5-dihydro pyrazol-1-yl] -1,3-thiazole (1g) (0.001 mol) and 2-amino-4-(3-bromophenyl)-6-(4-nitrophenyl)-1,3-pyrimidine (2) (0.001 mol) were refluxed in 5 ml of glacial acetic acid and 10 ml of DMF for 8 hrs. After completion of reaction, the reaction mixture was then cooledand poured in to crushed ice with stirring. The solid obtained was filtered, washed with water and then recrystallized from toluene.

Microwave assisted synthesis: Compound 1g(0.001 mol) and Compound 2 (0.001 mol) were refluxed in 5 ml of glacial acetic acid and 10 ml of DMF for 18 minutes at 420 watt. After completion of reaction, the reaction mixture was cooled and poured in to crushed ice with stirring. The solid obtained was filtered, washed with water and then recrystallized from toluene.

Other compounds were obtained by the same method.

Compound 3g: **IR** (**KBr**):1517 cm⁻¹ (C=N), 1341 cm⁻¹ (NO₂)

Research Journal of Chemical Sciences _ Vol. **7(2)**, 49-53, February (**2017**)

¹**HNMR (CDCl₃, 400 MHz):** 2.49 (s, 3H, -CH₃), 8.35 (s, 1H, -NH), 7.84 (s, 1H, thiazole 5-H), 7.2-7.58 (m, Ar-H, 17H).

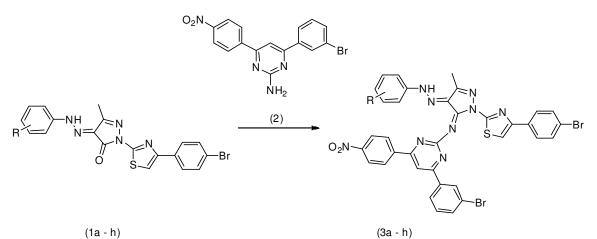
Results and discussion

Synthesis of 4-(3-bromophenyl)-N-(1-(4-(4-bromophenyl) thiazol-2-yl)-3-methyl-4-(2-phenylhydrazono)-4,5-dihydro-1H-pyrazol-5-ylidene)-6-(4-nitrophenyl)pyrimidin-2-amine derivatives (3a-h) was attempted. The IR Spectrum of compound 1 shows peak at 1676 cm⁻¹ indicating the presence of >C=O group, whereas the IR spectrum of compound 3 does not shows peak at 1676 cm⁻¹ indicating the absence of >C=O group confirming theformation of the product.

The synthesis has been carried out by conventional heating as well as by using microwave irradiation. The reaction rate is enhanced tremendously under microwave irradiation as compared to conventional method with improved yields.

The synthesised compounds were evalualed against *Staphylococcus aureus, Streptococcus pyogenes, Escherichia coli* and *Proteus vulgaris.* The activities exhibited by the synthesized compounds were compared with Co-Trimoxazole.

Biological activity: 25 mg of sample was dissolved in 1ml of DMSO and 50µl of the aliquot was added to agar well made in Muller Hinton Agar plates, which were previously seeded with 18 to 24hr old culture with 0.1 O.D. The plates were incubated at 37^{0} C.for 24 hrs and the zones of inhibition were measured in mm.



 $\mathbf{R} = (\mathbf{a}) \mathbf{H}, (\mathbf{b}) \mathbf{2} \cdot \mathbf{OCH}_3, (\mathbf{c}) \mathbf{4} \cdot \mathbf{OCH}_3, (\mathbf{d}) \mathbf{4} \cdot \mathbf{Br}, (\mathbf{e}) \mathbf{4} \cdot \mathbf{Cl}, (\mathbf{f}) \mathbf{4} \cdot \mathbf{CH}_3, (\mathbf{g}) \mathbf{4} \cdot \mathbf{NO}_2, (\mathbf{h}) \mathbf{3} \cdot \mathbf{NO}_2$

Scheme-1: Synthesis of 4-(3-bromophenyl)-N-(1-(4-(4-bromophenyl) thiazol-2-yl)-3-methyl-4-(2-phenylhydrazono)-4,5-dihydro-1H-pyrazol-5-ylidene)-6-(4-nitrophenyl)pyrimidin-2-amine derivatives.

Sr.No.	Compound No.	R	M.P.	Conventional Method		Microwave Irradiation	
				(Time in Hrs.)	% Yield	(Time in mins.)	% Yield
1	3a	Н	168 ⁰ C	8	62	18	80
2	3b	2-OCH ₃	110 ⁰ C	6	60	15	82
3	3c	4-OCH ₃	118 ⁰ C	6	64	15	79
4	3d	4-Br	235 ⁰ C	9	66	18	82
5	3e	4-Cl	210 ⁰ C	9	65	18	77
6	3f	4-CH ₃	160 ⁰ C	6	60	15	72
7	3g	4-NO ₂	195 ⁰ C	8	65	18	78
8	3h	3-NO ₂	200 ⁰ C	8	68	18	81

Table-1: Characterization data of 3(a-h).

Table-2: Concentration: 25 mg/ml.

Sample No.	Zone of inhibition in mm Test cultures used						
	Escherichia coli	Proteus vulgaris	Staphylococcus aureus	Streptococcus pyogenes			
3a			10mm	11mm			
3b			12mm	11mm			
3c			12mm	11mm			
3d			10mm	12mm			
3e				16mm			
3f			12mm	14mm			
3g				15mm			
3h			11mm				
Co-Trimoxazole	25mm	10mm	26mm	25mm			

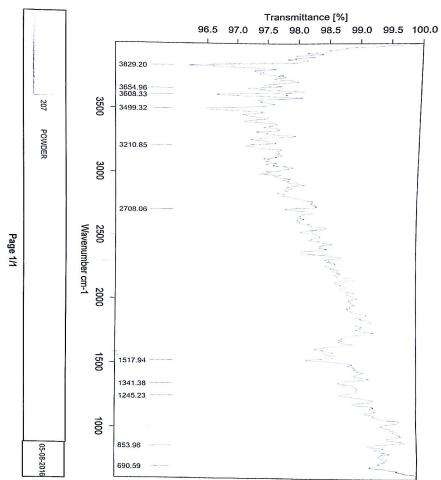

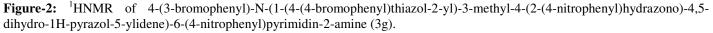


Figure-1: IR of 4-(3-bromophenyl)-N-(1-(4-(4-bromophenyl)thiazol-2-yl)-3-methyl-4-(2-(4-nitrophenyl)hydrazono)-4,5-dihydro-1H-pyrazol-5-ylidene)-6-(4-nitrophenyl)pyrimidin-2-amine (3g).





Conclusion

Synthesis of 4-(3-bromophenyl)-N-(1-(4-(4-bromophenyl) thiazol-2-yl)-3-methyl-4-(2-phenylhydrazono)-4,5-dihydro-1H-

pyrazol-5-ylidene)-6-(4-nitrophenyl)pyrimidin-2-amine derivatives (3a-h) has been successfully achieved by conventional method as well as by using microwave irradiation. Higher yields of compounds (3a-h) in a short reaction time were obtained when the reactions were carried out by using microwave irradiation. The evaluation of biological efficacy of the synthesized compounds in comparison with standard Co-Trimoxazole showed that the *Staphylococcus aureus*, *Streptococcus pyogenes* (Gram positive organisms) were sensitive to some extent to all these compounds whereas *Escherichia coli*, *Proteus vulgaris* (Gram negative organisms) were not at all sensitive to these compounds.

References

- 1. Holla B.S., Kalluraya B and Ambekar S.Y, (1988). Studies on Nitrofuran heterocycles Part-2: Synthesis and Antibacterial Activity of 2-Aryl-4-(5- Nitro-2-furyl) thiazoles. *ChemInform.*, 19(11).
- Kalluraya B., Rahiman A. and David B. (2001). Sydnone Derivatives Part VII: Synthesis of novel thiazoles and their pharmacological properties. *Archiv der Pharmazie.*, 334(8-9), 263-268.
- **3.** Jiang B. and Gu X.H. (2000). Synthesis and cytotoxicity evaluation of bis (indolyl) thiazole, bis (indolyl) pyrazinone, bis (indolyl) pyrazine: analogues of cytotoxic marine bis (indole) alkaloid. *Bioorg. Med. Chem.*, 8(2), 363-371.
- Chowki A.A., Magdum C.S., Ladda P.L. and Mohite S.K. (2008). Synthesis and Antitubercular Activity of 6-Nitro-2-[4-Formyl-3-(suustituted phenyl) pyrazol-1-yl] Benzothiazoles. *Int. J. Chem. Sci.*, 6(3), 1600-1605.
- Brana M.F., Gradillas A., Ovalles A.G., Lopez B., Acero N., Llienares F. and Mingarro D.M. (2006). Synthesis and biological activity of N,N-dialkylaminoalkyl-substituted bisindolyl and diphenyl pyrazolone derivatives. *Bioorg. Med. Chem.*, 14(1), 9-16.
- 6. Ismail M.M.F., Ammar Y.A., El-Zahaby H.S.A., Eisa S.I. and Barakat S.E. (2007). Synthesis of novel-1pyrazolylpyridin-2-ones as potential anti-inflammatory and analgesic agents. *Archiv der Pharmazie.*, 340(9), 476-482.
- Rai N.S., Kalluraya B., Lingappa B., Shenoy S. and Puranic V.G. (2008). Convenient access to 1,3,4-trisubstituted pyrazoles carrying 5-nitrothiophene moiety via 1,3-dipolar cycloaddition of sydnones with acetylenic ketones and their antimicrobial evaluation. *Eur. J. Med. Chem.*, 43(8), 1715-1720.
- 8. Agarwal N., Raghuwanshi S.K., Upadhyay D.N., Shukla P.K. and Ram V.J. (2000). Suitably functionalised

pyrimidines as potential antimycotic agents. *Bioorganic* and Medicinal Chemistry Letters, 10(8), 703-706.

- **9.** Sondhi S.M., Jain S., Dwivedi A.D., Shukla R. and Raghubir R. (2008). Synthesis of condensed pyrimidines and their evaluation for anti-inflammatory and analgesic activities. *Indian Journal of Chemistry B*, 47(1), 136-143.
- **10.** Vega S., Alonso J., Diaz J.A. and Junquera F. (1990). Synthesis of 3-substituted-4-phenyl-2-thioxo-1,2,3,4,5,6,7,8-octahydrobenzo [4,5] thieno [2,3-d] pyrimidines. *Journal of Heterocyclic Chemistry*, 27(2), 269-273.
- **11.** Balzarini J. and McGuigan C. (2002). Bicyclic pyrimidine nucleosideanalogues (BCNAs) as highly selective and potent inhibitorsof varicella-zoster virus replication. *Journal of Antimicrobial Chemotherapy*, 50(1), 5-9.
- **12.** Gupta A.K., Sanjay Kayath H.P., Singh A., Sharma G. and Mishra K.C. (1994). Anticonvulsant activity of pyrimidine thiols. *Indian Journal of Pharmacology*, 26(3), 227-228.
- **13.** Kaldrikyan M.A., Grigoryan L.A., Geboyan V.A., Arsenyan F.G., Stepanyan G.M. and Garibdzhanyan B.T. (2000). Synthesis and antitumor activity of some disubstituted 5-(3-methyl-4-alkoxybenzyl) pyrimidines. *Pharmaceutical Chemistry Journal*, 34(10), 521-524.
- Rodrigues A.L.S., Rosa J.M., Gadotti V.M., Goulart E.C., M.M. Santos, Silva A.V., Sehnem B., Rosa L.S., Gonçalves R.M., Corrêa R. and A.R.S. Santos (2005). Antidepressantlike and antinociceptive-like actions of 4-(4-chlorophenyl)-6-(4-methylphenyl)-2-hydrazinepyrimidine Mannich base in mice. *Pharmacology Biochemistry and Behavior*, 82(1), 156-162.
- Kumar B., Kaur B., Kaur J., Parmar A., Anand R.D. and Kumar H. (2002). Thermal/microwave assisted synthesis of substituted tetrahydropyrimidines as potent calcium channel blockers. *Indian Journal of Chemistry B*, 41(7), 1526-1530.
- 16. Rodrigues Peter R. and Bhalekar Satish M. (2015). Synthesis and Biological Activity of 4-(4-bromophenyl)-2-[4- (arylhydrazono-3-methyl-5-(5-bromopyridin-2-yl) imino- 5-dihydro pyrazol-1-yl] -1,3-thiazole erivatives. *International J. of Chemical Sciences*, 13(4), 1844-1848.
- 17. Shetty S., Kalluraya B., Nithinchandra, Babu M, Joshi C.G., Joshi H. and Nidavani R.B. (2013). Synthesis of Novel Triheterocyclic Thiazoles as Antimicrobial and Analgesic agents. *Indian Journal of Heterocyclic Chemistry*, 23(1), 33-38.
- 18. Rao Sreenivasa Venkata Chunduru and Rao Rajeswar Vedula (2012). Facile One-Pot Synthesis of Aryl, Heteryl Substituted Hydrazono Thiazolyl-Pyrazolone Derivatives Via Three-Component Reaction. Synthetic Communications, 42(8), 1154-1161.