

*Research Journal of Chemical Sciences* \_ Vol. **3(12)**, 38-42, December (**2013**)

# Synthesis and Antimicrobial screening of Chalcones containing imidazo [1,2-a] pyridine nucleus

Pravin S. Bhale, Sakharam B. Dongare, Umakant B. Chanshetti

Department of Chemistry, Arts, Science and Commerce College, Naldurg, Tq-Tuljapur, Dist.-Osmanabad-413 602, Maharashtra, INDIA,

Available online at: www.isca.in, www.isca.me

Received 22<sup>nd</sup> November 2013, revised 28<sup>th</sup> November 2013, accepted 15<sup>th</sup> December 2013

### Abstract

A series of chalcones were prepared by reacting various acetophenones with 2-(4-bromophenyl)imidazo[1,2-a]pyridine-3carbaldehyde in the presence of alcoholic alkali. The structures of these compounds were confirmed on the basis of spectral data. All the title compounds were screened for their antimicrobial activities. The screening data indicated that tested compounds showed good antimicrobial activity.

**Keywords:** Imidazo[1,2-a]pyridine; Imidazo[1,2-a]pyridine-3-carbaldehyde chalcones; antifungal activity; antibacterial activity.

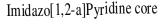
## Introduction

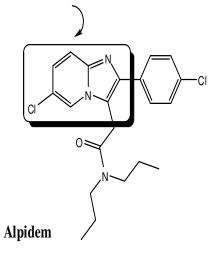
Design and synthesis of new compound with appropriate therapeutic importance is a major challenge in medicinal chemistry. Recently, imidazo [1,2-a] pyridines have significant importance in the pharmaceutical industry<sup>1</sup> owing to their various interesting biological activity displayed over a broad range of therapeutic classes; these molecules exhibit antiviral  $(anticytomegalo-zoster and antivaricella-zoster virus)^2$ , antiinflammatory<sup>3</sup>, analgesic, antipyretic, antiulcer. and antibacterial<sup>4</sup> properties. They are also  $\beta$ -amyloid formation inhibitors, GABA and benzodiazepine receptor agonists<sup>5</sup> and cardiotonic agents<sup>6</sup>. Drug formulations containing imidazo[1,2a]pyridine that are currently available on the market include alpidem (anxiolytic)<sup>7</sup>, zolpidem (hypnotic)<sup>8</sup> and olprinone (PDE-3 inhibitor)<sup>9</sup>. Acuña and co-workers were the first to imidazo[1,2-a]pyridines possessing report that а 2-



hydroxyphenyl substituent at position 2 display excited-state intramolecular proton transfer  $(ESIPT)^{10}$ .

The non-benzodiazepines are generally used as sedatives, anticonvulsants, hypnotics, anxiolytics and muscle relaxants as they show less adverse effects compared to classical benzodiazepines<sup>11</sup>. In fact, imidazopyridines are the major class of non-benzodiazepines, acting upon various central nervous systems (CNS) disorders. Several imidazo[1,2-a]pyridine nucleus already in market which include alpidem has sedative and anxiolytic properties and zolpidem is a hypnotic drug. Both alpidem and zolpidem have higher affinity for benzodiazepine-1 than for benzodiazepine-2 receptors and their interaction with various receptors has been reported<sup>12</sup>. Some imidazo[1,2-a]pyridine containing drugs are as follow:







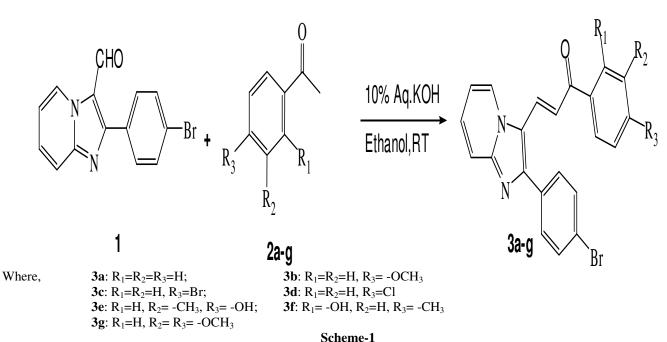
0:

*Research Journal of Chemical Sciences* . Vol. **3(12)**, 38-42, December (**2013**)

Further, it is also revealed that, selectivity of imidazo [1,2-a]pyridines towards benzodiazepine receptors can be enhanced by incorporating a 4-halophenyl ring at  $2^{nd}$  position and a hydrophobic unit at 8th position<sup>13</sup>. Inspired by this observation, it has been planned to design new series of imidazo[1,2-a]pyridines containing 4-bromo substituted aryl ring at 2nd position with the expectation of improved pharmacological activity.

Chalcones are well known intermediates for synthesizing various heterocyclic compounds. The compounds with

backbone of chalcones have been reported to possess various biological activities such as antibacterial<sup>14</sup>, anti-inflammatory<sup>15</sup>, anti-malarial<sup>16</sup>, antioxidant<sup>17</sup>, anti-HIV<sup>18</sup>, and antitubercular<sup>19</sup>. The presence of a reactive  $\alpha,\beta$ - unsaturated keto function in chalcones was found to be responsible for their anti-inflammatory activity. It was envisaged that the two pharmacophores if linked together would generate novel molecular templates which are likely to exhibit interesting biological properties. We were designed and synthesized various chalcone containing imidazo[1,2,a] pyridine nucleus.



Reagents and Condition: (a) Ethanol, 10% Aq. KOH, RT for 6-8 hrs

Synthesis of Chalcone containing Imidazo[1,2,a] Pyridine nucleus								
Entry	Compound	Mol. Formula	Mol. weight	M.P. (°C)	Yield (%)			
1	3a	C <sub>22</sub> H <sub>15</sub> BrN <sub>2</sub> O	403.27	122-124	65			
2	3b	$C_{23}H_{17}BrN_2O_2$	433.30	168-170	70			
3	3c	$C_{22}H_{14}Br_2N_2O$	482.17	220-224	68			
4	3d	C <sub>22</sub> H <sub>14</sub> BrClN <sub>2</sub> O	437.72	210-212	64			
5	Зе	$C_{23}H_{17}BrN_2O_2$	433.30	178-180	52			
6	3f	$C_{23}H_{17}BrN_2O_2$	433.30	190-192	54			
7	3g	$C_{24}H_{19}BrN_2O_3$	463.32	156-158	68			

 Table-1

 Synthesis of Chalcone containing Imidazo[1,2,a] Pyridine nucleus

## **Material and Methods**

Experimental: All commercially available chemicals and reagents were purchased from Aldrich and used without further purification. All the solvents were dried and distilled before use. The melting points were determined in open capillary tube and are uncorrected. The IR spectra of synthesized compounds were recorded on Shimadzu 8400-S FT-IR Spectrophotometer using potassium bromide. The 1H NMR were recorded in CDCl<sub>3</sub> or DMSO-d<sub>6</sub> using NMR Varian-Mercury 300 MHz spectrometer and chemical shifts are reported as parts per million (ppm) using tetramethylsilane (TMS) as an internal standard. Reactions were monitored using thin layer chromatography (TLC) carried out on Merck silica gel 60 F254 precoated aluminium plates. The visualization was achieved under UV light or staining with I<sub>2</sub>. Chromatographic separations were achieved on silica gel columns (Merck, 60-120 mesh) using gradient of hexanes/ethyl acetate as eluent.

General procedure for the preparation of Chalcone of Imidazo[1,2,a] Pyridine nucleus: Acetophenone / Substituted acetophenone (0.5mmol) dissolved in 5ml of ethanol and to this 10% aqueous KOH (1 ml) solution were added and stirred for 15-20 minutes at room temperature. To this mass 2-(4-bromophenyl)Imidazo[1,2-a]Pyridine-3-carbaldehyde 0.5mmol) were added. Stirred the above reaction mass for 6-8 hours at room temperature. Reaction was monitored by TLC. After completion of reaction, reaction mass was poured in ice cold water and neutralized with acetic acid, filtered off to obtain desired product. The resulting product was purified by column chromatography on silica gel (Merck, 60–120 mesh, ethyl acetate–hexane, 2:8) to afford pure product.

#### Spectral data of representative compound: (E)-3-(2-(4bromophenyl)Imidazo[1,2-a]pyridine-3-yl)-1-(4-m-

**ethoxyphenyl) prop-2-en-1-one (3b):** Yellow Solid, IR (KBr): 3017, 2864, 1680, 1604, 1570, 1221, 1170,  $650 \text{cm}^{-1}$ ; <sup>1</sup>H NMR (400 MHz, DMSO-d<sub>6</sub>):  $\delta = 8.48(\text{d}, 1\text{H})$ , 8.10(d, J=8Hz, 2H), 7.90(d, 1H), 7.70(d, 4H), 7.55(d, 1H), 7.40(d, 1H), 7.20(t, 1H), 7.10(d, J=8Hz, 2H), 6.80(t, 1H), 3.84(s, 3H); LCMS(ESI): m/z 435.28(M+2)

Antibacterial activity: The purified products were screened for their antibacterial activity using cup-plate agar diffusion method. The nutrient agar broth prepared by the usual method was inoculated aseptically with 0.5 ml of 24 hr. old subcultures of *Bacillus coccus, Staphylococcus aureus, Aerogenes, Pseudomonas aeruginosa* in separate conical flasks at  $40-50^{\circ}$ C and mixed well by gentle shaking. About 25 ml content of the flask was poured and evenly spreaded in a petridish (13 cm diameter) and allowed to set for 2 hr. The cups (10 mm diameter) were formed by the help of borer in agar medium and filled with 0.04ml (40mg) solution of sample in DMF. The plates were incubated at  $37^{\circ}$ C for 24 hr. and the control was also maintained with 0.04ml of DMF in a similar manner and the

zone of inhibition of the bacterial growth were measured in millimeter and recorded in table- 2.

Antifungal activity: *Aspergillus niger* was employed for testing antifungal activity using cup-plate agar diffusion method. The culture was maintained on sabourauds agar slants sterilized sabourauds agar medium was inoculated with 72 hr. old 0.5ml suspension of fungal spores in a separate flask. About 25 ml of the inoculated medium was evenly spreaded in a Petridish (13cm diameter) and allowed to set for 2 hr. the cups (10mm diameter) were punched. The plates were incubated at  $30^{\circ}$ C for 48 hr. After the completion of incubation period, the zone of inhibition of growth the form of diameter in mm was measure. Along the test solution in each petridish one cup was filled up with solvent, which acts as control. The zone of inhibition of test solution are recorded in table-3.

 Table-2

 Antibacterial activity of synthesized compound

	In vitro activity- zone of inhibition in mm					
Comp. No.	B. coccus	S. aureus	Aerogenes	P. aeruginosa		
3a	18	11	16	15		
3b	14	19	13	19		
3c	16	14	15	14		
3d	13	12	19	12		
3e	10	14	12	15		
3f	19	13	14	13		
3g	13	12	11	12		
Amoxicillin	25	25	20	21		
Ciprofloxacin	20	15	22	16		

Table-3 Antifungal activity of synthesized compound

Comp No	In vitro activity- zone of inhibition in mm			
Comp. No.	A. niger			
3a	18			
3b	12			
3c	13			
3d	18			
3e	19			
3f	20			
3g	13			
Greseofulvin	26			

## **Results and Discussion**

A series of chalcones (3a-3g) were prepared by reacting various substituted acetophenones with 2-(4-bromophenyl)imidazo[1,2-a]pyridine-3-carbaldehyde in the presence of alkali (scheme-1 and table-1). The structures of newly synthesized compounds characterized by IR, 1H NMR, Mass and physical data.

The formation of chalcones (3a-3g) was confirmed by IR and NMR spectra. The presence of a band around 1570 cm<sup>-1</sup> due to

C=C stretch. The appearance of characteristic band at 1680cm<sup>-1</sup> is due to carbonyl C=O stretch. The band at 650 cm<sup>-1</sup> shows halide C-Br stretch. In <sup>1</sup>H NMR spectrum of chalcones doublet at  $\delta$  8.48(3H) suggested the presence of protons behind nitrogen in imidazo[1,2-a]pyridine ring and singlet at  $\delta$  3.84(3H) shows - OCH<sub>3</sub> group proton.

Synthesized compounds were evaluated for their antibacterial screening against *B. coccus, S. aureus, P. aeruginosa* and *Aerogenes.* Compound 3a and 3f shows moderate activity against *B.coccus.* Compound 3b showed maximum zone of inhibition against bacteria *S. aureus* and *P. aeruginosa.* Compound 3d shows maximum zone of inhibition against *Aerogenes* but less than standard used for screening.

Compound 3e and 3f for their antifungal screening shows maximum zone of inhibition against fungi *A. niger* but less than the standard used for screening.

# Conclusion

The structures of synthesized compounds were confirmed by IR and NMR spectroscopy. Investigation of antibacterial and antifungal screening data revealed that the compound 3b showed maximum zone of inhibition against bacteria *S. aureus* and *P. aeruginosa* and Compound 3f showed maximum zone of inhibition against fungi *A. niger*. Further bioassay, optimization and structure-activity relationship of the title compounds are underway.

# Acknowledgment

The authors are thankful to Principal, A. S. C. College, Naldurg, Dist.- Osmanabad for providing laboratory facilities.

# References

- 1. Hanson S.M., Morlock E.V., Satyshur K.A., Czajkowski C. Structural requirements for eszopiclone and zolpidem binding to the gamma-aminobutyric acid type-A (GABAA) receptor are different, *J. Med. Chem.*, **51**(**22**), 7243-52 (**2008**)
- 2. Mavel S., Renou J.L., Galtier C., Snoeck R., Andrei G., Balzarini J., De Clercq E. and Gueiffier A., One-pot Synthesis of 3-Aminoimidazo[1,2-*a*]pyridines Catalyzed by Heteropolyacids, *Arzneim.-Forsch*, **51**, 304 (2001)
- **3.** Lacerda R.B., De Lima C.K., Da Silva L.L., Discovery of novel analgesic and anti-inflammatory 3-arylamine-imidazo[1,2-a]pyridine symbiotic prototypes.*Bioorg. Med. Chem. Lett.*, **17**, 74 (**2009**)
- Bhale P.S. and Dongare S.B., Synthesis and antimicrobial screening of Mannich bases of imidazo[1,2-a] pyridine, *Golden Research Thoughts*, 2, 1-6, 2013 (b) Bhale, P. S.; Dongare, S. B., Synthesis and antimicrobial screening of

Schiff's bases of imidazo [1,2-a] pyridine *Int. J. Chem. Sci.*, **11**, 1563 (**2013**)

- 5. Humphries A.C., Gancia E., Gilligan M.T., Goodacre S., Hallett D., Marchant K.J. and Thomas S.R., 8-Fluoroimidazo [1,2-a]pyridine: synthesis, physicochemical properties and evaluation as a bioisosteric replacement for imidazo[1,2-a]pyrimidine in an allosteric modulator ligand of the GABA A receptor, *Bioorg. Med. Chem. Lett.*, 16, 1518 (2006)
- 6. Dvey D., Erhardt P.W., Lumma W.C., Jr.; Wiggins, J.; Sullivan, M.; Pang, D.; Cantor, E., Novel 8-arylsubstituted imidazo[1,2-a]- and -[1,5-a]pyridines and imidazo [1,5-a] pyridinones as potential positive inotropic agents, *J. Med. Chem.*, **30**, 1337 (**1987**)
- 7. Langer S.Z., Arbilla S.; Benavides, Zolpidem and alpidem: two imidazopyridines with selectivity for omega 1- and omega 3-receptor subtypes, J. Adv. Biochem. Psychopharmacol., 46, 61 (1990)
- 8. Harrison T.S., Keating G.M., Zolpidem: a review of its use in the management of insomnia *CNS Drugs*, **19**, 65 (**2005**)
- 9. Ueda T., Mizusgige K., Yukiiri K. and Takahashi T., *Cerebrovasc. Dis.*, Synthesis and antimicrobial screening of Mannich bases of imidazo[1,2-a] pyridine, **16**, 396, (**2003**)
- 10. Douhal A. *Ber. Bunsen-Ges.*, The involvement of rotational processes in the intramolecular proton-transfer cycle, *Phys. Chem.*, 102, 448, (1998)
- 11. Haefely W., Martin J.R., Schoch P., Novel anxiolytics that act as partial agonists at benzodiazepine receptors*Trends Pharmacol. Sci.*, **11**, 452 (**1990**)
- 12. Tomczuk B.E., Taylor C.R., Moses L.M., Sutherland D.B., Lo Y.S., Johnson D.N., Kinnier W. B., Kilpatrick, B. F., 2-Phenyl-3H-imidazo[4,5-b]pyridine-3-acetamides as nonbenzodiazepine anticonvulsants and anxiolytics, *J. Med. Chem.*, 34, 2993 (1991)
- **13.** Denora N., Laquintana V., Pisu M.G., Dore R., Murru L., Latrofa A. and Trapani G., Sanna, 2-Phenyl-imidazo[1,2a]pyridine compounds containing hydrophilic groups as potent and selective ligands for peripheral benzodiazepine receptors: synthesis, binding affinity and electrophysiological studies, *E. J. Med. Chem.*, **51**, 6876 (**2008**)
- 14. Al-Tel T.H., Al-Qawasmeh R.A. and Zaarour R., Design, synthesis and in vitro antimicrobial evaluation of novel Imidazo[1,2-a]pyridine and imidazo[2,1-b][1,3]benzothiazole motifs, *Eur. J. Med. Chem.*, 46, 1874 (2011)
- **15.** Rupert K.C., Henry J.R., Dodd J.H., Wadsworth S.A., Cavender D.E., Olini G.C., Fahmy B. and Siekierka J., *J. Bioorg. Med. Chem. Lett.*, **13**, 347 (**2003**)

- 16. Gudmundsson K.S., Johns B.A., Imidazo[1,2-a]pyridines with potent activity against herpesviruses, *Bioorg. Med. Chem. Lett.*, 17, 2735 (2007)
- Kenda B.M., Matagne A.C., Talaga P.E., Pasau P.E., Differding E., Lallemand B.I., Frycia A.M., Moureau F. G., Klitgaard H.V., Gillard M.R., Fuks B., Michel P., Discovery of 4-substituted pyrrolidone butanamides as new agents with significant antiepileptic activity, *J. Med. Chem.*, 47, 530 (2004)
- **18.** Gudmundsson K.S., Boggs S.D., Catalano J.G., Svolto A., Spaltenstein, A., Thomson M., Wheelan P. and Jenkinson

S., Imidazopyridine-5,6,7,8-tetrahydro-8-quinolinamine derivatives with potent activity against HIV-1., *Bioorg. Med. Chem. Lett.*, **19**, 6399 (**2009**)

**19.** Baviskar A.T.; Madaan C., Preet R., Mohapatra P., Jain V., Agarwal A., Guchhait S.K., Kundu C.N., Banerjee U.C., Bharatam P.V., N-fused imidazoles as novel anticancer agents that inhibit catalytic activity of topoisomerase IIα and induce apoptosis in G1/S phase, *J. Med. Chem.*, **54**, 5013 (**2011**)