

International Research Journal of Environment Sciences\_ Vol. 4(10), 95-102, October (2015)

**Review Paper** 

## A Study on the Ecosystem Revival in Petroleum Oil Spill Polluted Water Body by Employing Biodegradation approaches using Psychrophilic Gamma Protobacteria

Wisam Mohammed Ismael

Osmania University, Hyderabad Telangana state, INDIA Department of Environmental Science, Tikrit University, IRAQ

**Available online at: www.isca.in, www.isca.me** Received 11<sup>th</sup> July 2015, revised 28<sup>th</sup> September 2015, accepted 15<sup>th</sup> October 2015

#### Abstract

To improve the oil slick debasement capacity of psychrophilic proteobacteria by different microbial and biochemical methodologies. Marine biological systems have high regular variability and are liable to perpetually changing ecological wonders, for example, storms, climatic irregularities and in addition anthropogenic weights. Besides, marine life forms have fluctuating degrees of common flexibility to these weights on their living spaces. This characteristic variability implies it is far-fetched that correct pre-spill conditions will be come to. It makes deciding the purpose of recuperation taking after an oil slick, and the time it will take, hard to precisely foresee. It is for the most part acknowledged that recuperation is come to when a group of plants and creatures normal for that territory are built up and working ordinarily. Natural harm & Eco framework harm has turned out to be exceptionally prevalent expressions in overall news from recent decades alongside the examination learns about checking the harm parameters and also the degree of harm brought on in a mixed bag of parameters. Present eras' point of view in ecological studies has go to an unmistakable vision in this thousand years to resuscitate the harm however not simply to study harm levels. A few microorganisms are outfitted with catalysts that permit them to corrupt, and even live on, chemicals that different species find harmful. In a procedure called 'bioremediation', people can utilize these small scale life forms to separate perilous chemicals and tidy up defiled situations. Present undertaking focuses on the oil's recovery spill water bodies utilizing chose strains which are disengaged from the same region. Psychrophilic Gamma Protobacteria is chosen for the study and its microbial and biochemical parameters thinks about alongside different adjustments and changes in the biodegradation process.

Keywords: Biodegradation, marine ecosystems, environmental damage, gamma protobacteria, psychrophilic.

### Introduction

Most microscopic organisms found in surface to profound marine situations stay to be portrayed on account of challenges in development and segregation. Learning on the causes and natural surroundings of even cultivable organisms is still constrained, particularly for those from the profound sea. The strength of petroleum items on the planet economy makes the conditions for appropriating a lot of complex mixes comprise of many distinctive hydrocarbon atoms, and an enormous volume of slick ooze, a cancer-causing and a powerful immunotoxicant<sup>1</sup>. Oil spillage is the unplanned release or emptying of raw petroleum into the earth. It includes the sullying of any piece of the earth with any fluid hydrocarbon. These spills jeopardize general wellbeing, endanger drinking water, crush common assets, and disturb the economy. Raw petroleum is a normally happening complex blend of hydrocarbon and non-hydrocarbon mixes which at proper focus, has a quantifiable poisonous quality towards living frameworks. The harmfulness of raw petroleum or petroleum items shifts broadly, contingent upon their sythesis, fixation, natural

variables and on the organic condition of the creatures at the sullying's season. In spite of the fact that oil slicks from tankers and pipelines discharge unrefined petroleum particles to the water surface and move it to the shorelines and debases living and nonliving life forms, microorganisms extraordinarily growths have a higher resistance to the danger of hydrocarbons because of their physiology and adjustment to such varieties in nature and have the system for the end of spilled oil from the earth. The impact of oil on microbial populaces relies on the substance piece of the oil and on the types of microorganisms present. Populaces of a few organisms expand; normally, such microorganisms utilize the petroleum hydrocarbons as supplements<sup>2</sup>.

The same raw petroleum can support distinctive genera at diverse temperatures. In the oceanic biological communities, organisms assumes a critical part amid their capacity in expelling perilous mixes from the water, while dregs particles debased with raw petroleum from oil slicks is one of the wanted biological corner to parasites which occupies such substrate and utilization carbon source from hydrocarbons in dirtied residue particles to biodegrade unrefined petroleum from the silt in the shorelines. Parasites have been observed to be preferred degraders of petroleum over conventional bioremediation strategies including microbes, and despite the fact that hydrocarbon degraders may be relied upon to be promptly confined from a petroleum oil-related environment, the same level of desire may be expected for microorganisms separated from an absolutely irrelevant environment<sup>3</sup>.

The predominance of petroleum items on the planet economy makes the conditions for conveying a lot of complex mixes comprise of several distinctive hydrocarbon particles, and an enormous volume of slick slop, a cancer-causing and an intense immunotoxicant. Oil spillage is the unplanned release or emptying of unrefined petroleum into the earth. It includes the pollution of any piece of the earth with any fluid hydrocarbon. These spills jeopardize general wellbeing, endanger drinking water, decimate common assets, and disturb the economy. Raw petroleum is an actually happening complex blend of hydrocarbon and non-hydrocarbon mixes which at fitting fixation, has a quantifiable danger towards living frameworks. The poisonous quality of unrefined petroleum or petroleum items fluctuates generally, contingent upon their arrangement, focus, natural elements and on the natural condition of the living beings at the sullying's season. In spite of the fact that oil slicks from tankers and pipelines discharge unrefined petroleum particles to the water surface and move it to the shorelines and debases living and nonliving life forms, microorganisms extraordinarily parasites have a higher resilience to the poisonous quality of hydrocarbons because of their physiology and adjustment to such varieties in nature and have the system for the end of spilled oil from the earth.

The impact of oil on microbial populaces relies on the concoction sythesis of the oil and on the types of microorganisms present. Populaces of a few organisms build; normally, such microorganisms utilize the petroleum hydrocarbons as supplements<sup>4</sup>. The same raw petroleum can support distinctive genera at diverse temperatures. In the seagoing biological systems, parasites assumes an imperative part amid their capacity in expelling unsafe mixes from the water, while silt particles sullied with raw petroleum from oil slicks is one of the craved natural corner to organisms which occupies such substrate and utilization carbon source from hydrocarbons in contaminated dregs particles to biodegrade unrefined petroleum from the residue in the shorelines. Parasites have been observed to be preferable degraders of petroleum over customary bioremediation strategies including microscopic organisms, and in spite of the fact that hydrocarbon degraders may be required to be perused ily separated from a petroleum oil-related environment, the same level of desire may be foreseen for microorganisms secluded from an absolutely random environment. The strength of petroleum items on the planet economy makes the conditions for conveying a lot of complex mixes comprise of many distinctive hydrocarbon atoms, and a gigantic volume of slick ooze, a cancer-causing

and a strong immunotoxicant. Oil spillage is the incidental release or emptying of raw petroleum into nature. It includes the tainting of any piece of the earth with any fluid hydrocarbon. These spills jeopardize general wellbeing, endanger drinking water, decimate characteristic assets, and disturb the economy. Raw petroleum is a normally happening complex blend of hydrocarbon and non-hydrocarbon mixes which at suitable fixation, has a quantifiable poisonous quality towards living frameworks<sup>4</sup>.

The poisonous quality of raw petroleum or petroleum items fluctuates broadly, contingent upon their piece, fixation, ecological components and on the natural condition of the life forms at the tainting's season. In spite of the fact that oil slicks from tankers and pipelines discharge unrefined petroleum particles to the water surface and move it to the shorelines and pollutes living and nonliving life forms, microorganisms extraordinarily growths have a higher resilience to the harmfulness of hydrocarbons because of their physiology and adjustment to such varieties in nature and have the component for the end of spilled oil from the earth<sup>5</sup>. The impact of oil on microbial populaces relies on the compound piece of the oil and on the types of microorganisms present. Populaces of a few microorganisms build; ordinarily, such organisms utilize the petroleum hydrocarbons as supplements. The same raw petroleum can support diverse genera at distinctive temperature. In the amphibian environments, organisms assumes a critical part amid their capacity in expelling unsafe mixes from the water, though residue particles tainted with unrefined petroleum from oil slicks is one of the fancied natural specialty to growths which possesses such substrate and utilization carbon source from hydrocarbons in contaminated dregs particles to biodegrade raw petroleum from the silt in the shorelines. Parasites have been observed to be preferred degraders of petroleum over conventional bioremediation procedures including microscopic organisms, and in spite of the fact that hydrocarbon degraders may be relied upon to be promptly secluded from a petroleum oil-related environment, the same level of desire may be expected for microorganisms segregated from an absolutely disconnected environment. BTEX mixes (benzene, ethyl benzene, toluene, and three isomers of xylene) are named ecological need toxins. They are unpredictable monoaromatic hydrocarbons which are ordinarily discovered together in unrefined<sup>6</sup>.

Petroleum and petroleum items, for example, gas and diesel fuel. BTEX hydrocarbons make up a huge rate of petroleum items and make up around 18% (w/w) in standard gas. They are additionally created on the substantial scale as mass chemicals for modern utilization as solvents and beginning materials for the production of pesticides, plastics etc. BTEXs are viewed as a noteworthy reason for ecological contamination as a result of far reaching events of spillage from underground petroleum stockpiling tanks and spills at petroleum generation wells, refineries, pipelines, and dispersion stations. The vicinity of these hydrocarbons in nature is a danger to general wellbeing and biological worry because of their lethality and capacity to bioaccumulate through the evolved way of life. For BTEX aggravates, the key concern is their relocation far from the source territories. All are dissolvable to some degree and are found in the water-solvent portion and thusly these mixes are probably the most well-known contaminants found in groundwater. Remediation of BTEX mixes is influenced by volatilization, disintegration, sorption and debasement by microorganisms. While physical/compound courses may uproot some BTEX groundwater sullying, just microbial debasement prompts a long haul evacuation of BTEX connected with a huge mass evacuation. The normal bacterial greenery in soil has a capacity to vigorously corrupt the BTEX<sup>6</sup>. The biodegradation of these mixes has been and keeps on being concentrated broadly. Research center microcosms and field studies reported in the writing have demonstrated that vigorous BTEX corrupting microorganisms present in soils are a main consideration for the remediation advances. By including supplements and oxygen the corruption procedures are improved (biostimulation). The destiny and transport systems of BTEX hydrocarbons are influenced by the contaminant attributes, which shift with the distinctive BTEX mixes. When all is said in done, the volatilization, disintegration and debasement focus the groupings of BTEXs, and the sorption and disintegration focus the vehicle in soil and groundwater frameworks<sup>6</sup>.

The Deepwater Horizon (DWH) victory is one of the most exceedingly awful sea oil slicks on record. An expected 4.1 million barrels of raw petroleum entered the Gulf of Mexico over a time of 84 days (20 April to 15 July 2010). One unmistakable element that set this spill separated from other memorable oil slick episodes adrift was the spill's span and profundity at which it happened (1500 m underneath the ocean surface). Mass spectrometric and fluorescence vertical profiling of the water segment uncovered a spatial and fleeting circulation of disintegrated and scattered immersed and fragrant hydrocarbons at discrete profundities inside of the water section. Beginning shaded disintegrated natural matter maxima estimations at profundities between 1000 to 1200 m demonstrated the development of a profound water oil tuft in ahead of schedule May 2010, which was portrayed by nearby oxygen consumption, lifted convergences of low-atomic weight polycyclic sweet-smelling hydrocarbons (PAHs), and methane. Higher atomic weight PAHs were found to prevail at the ocean surface, while high convergences of n-alkanes were measured in both surface and crest waters. In late June 2010, the tuft was found to extend up to 35 km on a southwest-slanting flat transect<sup>7</sup>. The one of a kind nature of the tuft had occupied a great part of the attention on the spill to following its development and progression of its microbial group. The vast majority of the distributed writing that grilled the water section microbial group reaction to the DWH spill used quality sequencing methodologies, for example, PCR, clone library development and sequencing of 16S rRNA qualities. This uncovered an introductory improvement of a particular bunch

Oceanospirillales-termed DWH inside of the Oceanospirillales-that was found to command tuft water tests and constituted up to 90% of bacterial 16S rRNA quality clone libraries and pyrosequence libraries in late May 2010 and, to a lesser degree, different gatherings of Gammaproteobacteria. Strength of DWH Oceanospirillales in the crest was succeeded by individuals partnered to Colwellia and Cycloclasticus by ahead of schedule June 2010 (52-62 days after the spill's onset)<sup>7</sup>. This progression from aliphatic hydrocarbon-debasing microscopic organisms (DWH Oceanospirillales) to those with a clear wholesome inclination for using sweet-smelling hydrocarbons (Cycloclasticus and to a lesser degree Colwellia) is reminiscent of the microbial group flow saw in seawater taking after improvement with raw petroleum. These concentrates likewise uncovered the advancement of a few other bacterial gatherings in the water section that included Halomonas, Alteromonas and Pseudoalteromonas. Guess encompassing a part for these tuft improved taxa in the oil's corruption amid the spill has to a great extent been founded on their phylogenetic alliance to distributed hydrocarbon-debasing delegate strains. Confinement and genome sequencing of DWH Oceanospirillales single cells from remote ocean tuft water at DWH uncovered qualities included in the corruption of nalkanes and cycloalkanes, which is characteristic of the hydrocarbon-debasing potential for individuals from the Oceanospirillales. Up to this point, just a Colwellia strain, RC25 that was detached from a supposedly uncontaminated profound water test (at crest profundity) close to the DWH site was affirmed by observational intends to be equipped for debasing hydrocarbons. Convincing proof that satisfactorily shows the limit of the different taxa advanced amid the spill to corrupt hydrocarbons is along these lines lacking<sup>7</sup>.

Microbial oxidation of aqueous sulfide minerals has been examined in some point of interest by a couple of specialists. In reality, S oxidizers of the sort Thiomicrospira, which develop from the oxidation of sulfide minerals or other strong S species (S0) have been refined and exhibited to be conspicuous individuals from these biological system, yet these autotrophic life forms are not ready to use ferrous  $(Fe^{2+})$  iron as a vitality source. As of not long ago, the part of Fe-oxidizing species in ocean bottom aqueous mineral oxidation has been to a great extent ignored. This is maybe not amazing given the poor energetics of Fe oxidation; in any case, notwithstanding this obstacle, acidophilic Fe-oxidizing life forms have long been perceived in physical sulfide mineral weathering natural surroundings known as corrosive mine seepage. For Remote Ocean weathering situations, in any case, a few contentions have been made in respect to why microbial Fe oxidation ought not be an imperative procedure. In particular, the poor energetics and the all around oxygenated, roughly nonpartisan pH conditions that exemplify the remote ocean have been thought to block the movement of Fe oxidizers<sup>8</sup>.

It is realized that in physical biological communities, Feoxidizing microscopic organisms must oxidize tremendous amounts of Fe to tackle this procedure for development. In microbial Fe-oxidizing natural surroundings connected with the weathering of physical sulfide mineral stores, this is for the most part not an issue. Oxidation of sulfide minerals produces corrosive, and the subsequent low pH hinders the abiotic energy of Fe oxidation; in this manner, the  $Fe^{2+}$  is genuinely steady and can be promptly gotten by Fe oxidizers to bolster development. Neutrophilic Fe-oxidizing microorganisms are additionally perceived in physical propensities, not as pervasively connected with sulfide weathering but instead connected with subsurface groundwaters and streams, where diminishing, Fe<sup>2+</sup>-containing water streams from anoxic to oxic conditions. Low O2 fixations also impede abiotic Fe oxidation, permitting certain particular types of Fe oxidizers (e.g., Gallionella spp.) to develop. One conspicuous contrast between the neutrophilic and acidophilic Fe oxidizers that have been concentrated on (other than pH and  $O_2$  optima) is that the vast majority of the Fe oxidizers confined from acidic sulfide-weathering living spaces are autotrophic, while with couple of special cases, chemolithoautotrophic neutrophilic Fe oxidizers have not been refined.

Neither of the average physical natural surroundings depicted above for Fe oxidizers is fundamentally the same to conditions expected in remote ocean aqueous weathering situations. The greater part of the Fe that is accessible in ocean bottom territories is in strong structure, for example, in the physical sulfide mineral-weathering regimens; in any case, in the remote ocean, sulfide stores are flushed with a lot of all around cushioned seawater amid low-temperature weathering, and in this manner these natural surroundings are both all around oxygenated and at roughly nonpartisan pH<sup>8</sup>. Reliable with the contentions given above, both society ward and culture-free studies have uncovered Fe-oxidizing species or likely Feoxidizing phylotypes in just a couple of marine areas, for example, shallow submarine aqueous frameworks that are portrayed by liquids that are abnormally advanced in Fe<sup>2+</sup>.

### **Motility Test**

Motility can be controlled by watching cells in a wet mount. However this determination can be troublesome in light of the fact that microbes are sufficiently little that they are bobbed around by water atoms. This irregular development, called Brownian movement, can be mistaken for self-moved motility. Motility Agar is delicate agar in a test tube (without an inclined surface). Cells are wound vaccinated into the agar (the top surface is not immunized). Non-motile microbes will just develop where they were vaccinated. Motile microorganisms will develop along the cut and will likewise swim out far from the wounded range. Subsequently, a negative result is shown by development in an unmistakable zone specifically along the wound. A positive result is demonstrated by diffuse (overcast development), particularly at the top and base of the cut<sup>9</sup>.

**Indole Test:** Microbes that deliver the chemical tryptophanase can change over the amino corrosive tryptophan to by-items that

incorporate indole. At the point when indole is consolidated with Kovac's Reagent (which contains hydrochloric corrosive dimethylaminobenzaldehyde in amyl the and liquor) arrangement turns from yellow to cherry red. Since amyl liquor is not water solvent, the red shading will shape in a sleek layer at the highest point of the stock. The boss necessity for refined a life form preceding performing the indole test is that the medium contains an adequate amount of tryptophan. The vicinity of indole when a microorganism is developed in a medium rich in tryptophan shows that a creature has the ability to debase tryptophan. Identification of indole, a by-result of tryptophan digestion system, depends upon the synthetic response in the middle of indole and pimethylaminobenzaldehyde (DMAB) under acidic conditions to create the red color rosindole<sup>9</sup>.

Starch Hydrolysis: Living beings that deliver and emit the extracellular catalysts an amylase and oligo-1,6-glucosidase have the capacity to hydrolyze starch by breaking the glycosidic linkages between the sugar subunits. In spite of the fact that there more often than not are middle of the road steps and extra catalysts used, the general response is the finished hydrolysis of the polysaccharide to its individual a-glucose subunits. Starch agar is a basic plated medium of hamburger concentrate. dissolvable starch and agar. At the point when creatures that deliver an amylase and oligo-Le-glucosidase are developed on starch agar theyhydrolyzethe starch in the medium encompassing the bacterial development. Since both the starch and its sugar subunits are dissolvable (Clear) in the medium, the reagent iodine is utilized to distinguish the vicinity or nonattendance of starch in the region around the bacterial development. Iodine responds with starch and delivers a blue or dull chestnut shading; along these lines, any microbial starch hydrolysis will be uncovered as an unmistakable zone encompassing the development<sup>10</sup>.

Finding of Catalase Test: Catalase is a protein, which is created by microorganisms that live in oxygenated situations to kill harmful types of oxygen metabolites;  $H_2O_2$ . The catalase catalyst kills the bactericidal impacts of hydrogen peroxide and ensures them. Anaerobes by and large do not have the catalase catalyst. Catalase intervenes the breakdown of hydrogen peroxide H2O2 into oxygen and water. To see whether a specific bacterial confine has the capacity produce catalase catalyst, little inoculums of bacterial disengage is blended into hydrogen peroxide arrangement (3%) and the fast elaboration of oxygen air pockets happens. The absence of catalase is obvious by an absence of or powerless air pocket creation<sup>10</sup>.

Gelatin Hydrolysis: Gelatin is a protein got from the connective tissues of vertebrates, that is, collagen. It is delivered when collagen is bubbled in water. Gelatin hydrolysis distinguishes the vicinity of gelatinases. Gelatinases are proteases emitted extracellularly by some microscopic organisms which hydrolyze or process gelatin. At the point when Nutrient Gelatin tubes are cut vaccinated with a gelatinase-positive bacterium, the discharged gelatinases will hydrolyze the gelatin bringing about the medium's liquefaction. Since gelatin is processed and is no more ready to gel, the medium will stay fluid when set inside an icebox or in an ice shower. A Nutrient Gelatin medium immunized with a gelatinase-negative bacterium will stay strong after the chilly treatment<sup>11</sup>.

MR-VP Test: A few living beings utilize the butylene glycol pathway, which delivers impartial finished items, including acetoin and 2,3-butanediol. Different living beings utilize the blended corrosive pathway, which delivers acidic finished items, for example, lactic, acidic, and formic corrosive. These acidic finished items are steady and will stay acidic. On the off chance that the life form utilizes the blended corrosive aging pathway and produces stable acidic deciding items, the acids will beat the supports in the medium and produce an acidic situation in the medium. At the point when methyl red is included, if acidic final items are available, the methyl red will stay red. The VP test identifies living beings that use the butylene glycol pathway and produce acetoin. At the point when the VP reagents are added to MR-VP soup that has been vaccinated with a living being that uses the butylene glycol pathway, the acetoin finished item is oxidized in the vicinity of potassium hydroxide (KOH) to diacetyl. Creatine is additionally present in the reagent as an impetus. Diacetyl then responds to deliver red shading. Along these lines, red is a positive result. On the off chance that, after the reagents have been included, copper shading is available, the outcome is negative $^{12}$ .

Finding of Carbohydrate Fermentation: Some microscopic organisms can mature starches, especially sugars. Among them, every microorganism can age just a sugars' portion, while it can't age the others. Consequently, the sugars, which a microorganisms can mature and the sugars, which it can't is the normal for the microscopic organisms. The starch aging test is performed to test, independently, the capacity of microscopic organisms to age the sugars like glucose, sucrose, lactose, maltose and xylose and in addition their alcoholic subsidiaries like aesculin, salicin, adonitol, dulcitol and sorbitol. On the off chance that the microbes can mature a sugar or sugar subordinate, corrosive is delivered, which lessens the pH changing the shade of bromocresol purple from purple to yellow. In the starch maturation test, the test microbes is developed in a soup medium containing one of the sugars or sugar subordinates and bromocresol purple. A modified Durham tube is kept submerged in it. In the event that the microscopic organisms "can mature the sugar or sugar subordinate, the stock's shade changes from purple to yellow. On the off chance that gas aggregation is seen as a rise in the Durham tube, it is an acrogenic microorganisms, while if no gas gathering is seen, it is an anaerogenic microscopic organisms<sup>13</sup>.

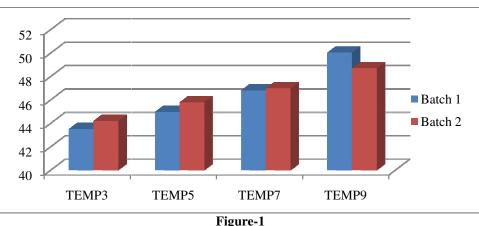
# The Effect of Temperature on the Degradation of Hydrocarbon

Four different temperatures of incubation are used to know the optimal temperature for the degradation of hydrocarbon present in the oil spill. The highest percentage was found at 9 degrees celcius while the lowest is 3 degrees celcius.

Four different types of carbon sources. The lowest reading was recorded by the batch with 2 grams of coconut coir. Which was 28.74 % degradation of hydrocarbon present in the oil spill? The highest percentage was found at diesel where 6 ml of the carbon sourse with the reading of 44.78%.

Table-1 The Effect of Temperature on the Degradation of Hydrocarbon

Temperature	3C°	<b>5</b> C°	7 C°	9 C°	
Batch 1	43.52 %	44.98 %	46.82 %	50.04 %	
Batch 2	44.21 %	45.8 %	46.99 %	48.7 %	



The effect of temperature on the degradation of hydrocarbon

Different Types of Carbon Sources												
	Grass		C	Coconut Coir		Diesel			Straw			
	2 gm	4 gm	6 gm	2 gm	4 gm	6 gm	2 ml	4 ml	6 ml	2 gm	4 gm	6 gm
Batch 1	28.91 %	29.99 %	31.15 %	28.74 %	29.81 %	31.01 %	42.54 %	43.91 %	44.78 %	35.21 %	36.72 %	37.9 %
Batch 2	28.53 %	29.69 %	30.85 %	28.01 %	29.2 %	30.92 %	41.92 %	42.99 %	44.21 %	34.78 %	35.9 %	37.11 %

Table-2Different Types of Carbon Source

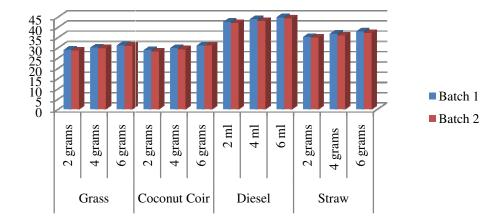


Figure-2 Different Types of Carbon Sources

Table-3 Different Types of Nitrate Sources

	Ammonium nitrate			Cal	Calcium nitrate			Potassium nitrate			Sodium nitrate		
	2 gm	4 gm	6 gm	2 gm	4 gm	6gm	2gm	4 gm	6 gm	2 gm	4 gm	6 gm	
Batch 1	49.2	50.21	51.99	37.89	38.54	39.9	40.5	41.9	43.01	32.56	33.89	35.42	
	%	%	%	%	%	%	%	%	%	%	%	%	
Batch 2	48.97	49.62	50.7	37.04	38.12	39.5	37.2	39.82	40.99	31.7	32.89	34	
	%	%	%	%	%	%	%	%	%	%	%	%	

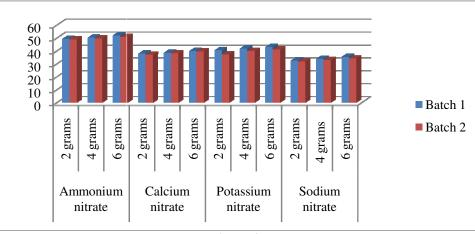


Figure-3 Different Types of Nitrate Sources

Four different types of nitrate sources. The lowest reading was recorded by the batch with 2 grams of calcium nitrate. Which was 37..89% degradation of hydrocarbon present in the oil spill. The highest percentage was found at diesel where 6 grams of the ammonium nitrate with the reading 51.99%.

Four different incubation times are selected. The lowest reading was recorded by the batch with 6 days of incubation which was 34.7% degradation of hydrocarbon present in the oil spill. The highest percentage was found at 18 days of incubation time with the reading 39.01%.

### Discussion

Ecological mindfulness assumes a noteworthy part in resuscitating the harmed eco frameworks in different nations around the world. Out of a mixed bag of eco and ecological harms happening overall now a days, petroleum based contaminations have their own particular sign of effect on the region where they dirty. Oil slick based petroleum contamination of sea and new water bodies is one such issue which ought to be tended to control different extensive harms brought on by the same. Microbial biodegradation of petroleum has pulled in the lime light in such manner which principally has a noteworthy point of interest of higher corruption energy in an achievable prudent manner. Keeping this into thought different clusters is performed to institutionalize a superior conceivable procedure to gain higher petroleum debasement

rates. Psychrophillic gamma proteobacteria is developed in the vicinity of chose standard convergences of petroleum mixes in vitro conditions and presented to a mixed bag of parameters which incorporate development temperature, days of brooding, carbon source & nitrogen source. The main clump is performed to think about the ideal temperature at which the corruption is higher which gave higher biodegradation rates at 180C then again 9 days of brooding time period has turned out to be the best parameter for higher petroleum debasement<sup>12</sup>.

Utilizing it 180C and 9 days of hatching different clusters are performed keeping in mind the end goal to get the best carbon and nitrogen sources fixations for ideal biodegradation. Carbon sources like grass, coconut coir diesel and rice straw are chosen for the study and different convergences of these sources are chosen. Out of the considerable number of sources chose for carbon source diesel has created greatest biodegradation of petroleum. Then again different sources are chosen for nitrogen sources like ammonium nitrate, calcium nitrate, potassium nitrate and in addition sodium nitrate. Temperature is kept steady at 180C and all development are performed for 9 days of brooding. Different centralizations of these nitrogen sources are chosen for the study like 2, 4 and 6 grams out of which ammonium nitrate utilized has created most elevated biodegradation energy in which 6 grams of ammonium nitrate has appeared to be a superior ideal convergence of nitrogen source biodegradation of petroleum items<sup>13</sup>.

Table-4 4 Different Durations of Incubation

Time of incubation [in days]	6	10	14	18	
Batch 1	34.7 %	36.3 %	37.9%	39.01%	
Batch 2	31.23 %	33.21 %	34.99 %	36 %	

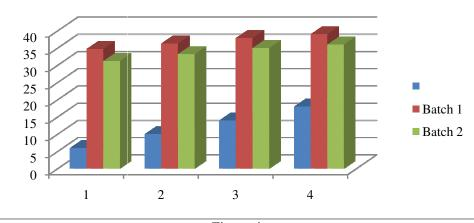


Figure-4 Different Durations of Incubation

### Recommendation

Oil-debasing microorganisms are universal, however might just be a little extent of the prespill microbial group. There are many types of microbes, archaea, and parasites that can corrupt petroleum. Most petroleum hydrocarbons are exceptionally insoluble in water. Hydrocarbon biodegradation happens at the hydrocarbon-water interface. In this manner the surface range to volume proportion of the oil can altogether effect the biodegradation rate. A few studies have demonstrated that microscopic organisms detached from chilly situations display diminished digestion systems at low water temperatures. Psychrophilic microscopic organisms from Polar oceans were accounted for to have substrate constraints at low temperature indicating lower affinities for substrate. Further studies are prescribed to utilizing different parameters including full scale and miniaturized scale components which can demonstrate some real effect on general biodegradation ability of the chose strain<sup>14</sup>.

### Conclusion

By the above study we can reason that psychrophillic gamma proteobacteria can perform better biodegradation at 180C of ideal temperature, and in addition 9 days hatching, Diesel as carbon hotspot for development and ammonium nitrate as nitrogen hotspot for the entire biodegradation ponders. Further studies are prescribed to perform the same study utilizing different parameters including full scale and miniaturized scale components which can demonstrate some significant effect on general biodegradation ability of the chose strain.

### References

- 1. Accola B, Population responses of protozoa, heterotrophic bacteria and hydrocarbon degrading bacteria to crude oil stress. – PhD thesis. Department of Biological Sciences, University of Alaska, Fairbanks (UAF), United States, 25th March, (1994)
- 2. Acea M.J. and Alexander M., Growth and survival of bacteria introduced into carbon-amended soil, *Soil Biology and Biochemistry*, **20**(5), 703-709 (**1988**)
- **3.** Adriaens P. and Hickey W.J., Biotechnology for the treatment of hazardous waste, D.L., Stone (Ed.). Lewis Publications, Ann Arbor, Michigan, United States, 97-120, (**1993**)
- 4. Aljazeera: Shell could face huge fine for Nigeria spill, Aljazeera, (2012)
- Anisuddin S., Al-Hashar N. and Tasheen S, Prevention of oil spill in seawater using locally available materials, *Arabian Journal of Science and Engineering*, 30(2B), 143-152 (2005)
- 6. Bacosa H.P., Suto K. and Inoue C, Bacterial community dynamics during the preferential degradation of aromatic hydrocarbons by a microbial consortium, *Internal Biodeterioration and Biodegradation*, **74**, 109-115, (2012)

- ISSN 2319–1414 Int. Res. J. Environment Sci.
- 7. Balba M.T., Al-Awadhi N. and Al-Daher R., Bioremediation of oil-contaminated soil: Microbiological methods for feasibility assessment and field evaluation, *Journal of Microbiological Methods*, **32**, 155-164 (**1998**)
- 8. Bartha R. and Atlas R.M., The microbiology of aquatic oil spills, *Advances in Applied Microbiology*, 22, 225-266 (1977)
- 9. Bartha R., Biotechnology of petroleum pollutant biodegradation, *Microbial Ecology*, **12**, 155-172 (**1986**)
- **10.** Boonchan S., Britz M.L. and Stanley G.A., Degradation and mineralisation of highmolecular- weight polycyclic aromatic hydrocarbons by defined fungal-bacterial cocultures, *Applied and Environmental Microbiology*, **66**, 1007-1019 (**2000**)
- Huang T., Chang M. and Alexander M., Effect of protozoa on the bacterial degradation of an aromatic compound, *Applied and Environmental Microbiology*, 41(1), 229-232 (1981)
- 12. Ishige T., Tani A., Sakai Y. and Kato N., Wax ester production by bacteria, *Current Opinion in Microbiology*, 6, 244-250 (2003)
- **13.** Joshi P.A. and Pandey G.B., Screening of petroleum degrading bacteria from cow dung, *Research Journal of Agricultural Sciences*, **2**(1), 69-71 (**2011**)
- Kadafa A.A., Oil exploration and spillage in the Niger Delta of Nigeria, *Civil and Environmental Research*, 2(3), 38-51 (2001)
- **15.** Kawanaka S., Leontaritis K.J., Park S.J. and Mansoori G.A., Thermodynamics and colloidal models of asphalthene flocculation, In ACS symposium series, oil field chemistry enhanced recovery and production stimulation, ACS Washington DC., 450-458 (**1989**)
- 16. Khordagui H. and Al-Ajmi D., Environmental impact of the Gulf war: An integrated preliminary assessment, *Environmental Management*, **17**(4), 557-562 (**1993**)
- Leahy J.G. and Colwell R.R., Microbial degradation of hydrocarbons in the environment, *Microbiology Review*, 54(3), 305-315 (1990)
- **18.** Lebkowska M., Karwowska E. and Miaskiewicz E., Isolation and identification of bacteria from petroleum derivatives contaminated soil, *Acta Microbiologica Polonica*, **44**, 297-303 (**1995**)
- **19.** Le Petit J. and Barthelemy M.H., Optimization of bioremediation, In Remediation of petroleum contaminated soils, Biological, physical and chemical processes, Environmental Science Engineering, Lewis publishers, United States, 297-306 (**1968**)
- **20.** Niederer M., Maschka-Selig A. and Hohl. C, Monitoring polycyclic aromatic hydrocarbons (PAHs) and heavy metals in urban soil, compost and vegetation, *Environmental Science and Pollution Research*, **2**(2), 84, (**1995**)